





Desiccators and Drying Cabinets

Glove Boxes for working in a controlled environment

» stable» functional» custom-made

The right product for every application >> Large choice on more than 100 pages

A PRODUCT BRAND OF BOHLENDER

All information in our catalogue is based on current technical knowledge, experience and manufacturers' data. Users should check the suitability of parts and materials described in the catalogue before use.

BOHLENDER does not accept any warranty as to suitability and fitness of purpose of the materials and products described in this catalogue. Users should avoid making any assumptions on, or interpretations of, the data herein.

All products are subject to technical modification without prior notice.

The following are the registered trademarks of the respective organisations:

Plexiglas® by Evonik Röhm GmbH

NEW

New products are shown with this icon.





These products are conform to the CE regulations. A certificate is supplied with our operating instructions upon delivery.

Copyright BOHLENDER GmbH, all rights reserved. Copies of this catalogue, in whole or in parts are only permitted with BOHLENDER GmbH's prior written consent. The people and statements shown in the Testimonials herein are fictitious.

Dear valued customers,



In the latest version of our SICCO Catalogue you will find again an enlarged choice of SICCO Desiccators, Drying cabinets and Glove Boxes.

One of our new products is the SICCO Star Desiccator Double on page 17. This model has been designed for products in landscape formats. Through its swing doors, you can use the whole width of the desiccator for loading and removing your products.

Often we have been asked for our Mini Desiccators with borosilicate glass panels. At your suggestion we have created our SICCO Mini-Vitrum Desiccator which you will find on page 29. It is perfectly suitable for the insertion of hot samples and chemically highly resistant against most acids and organic substances.

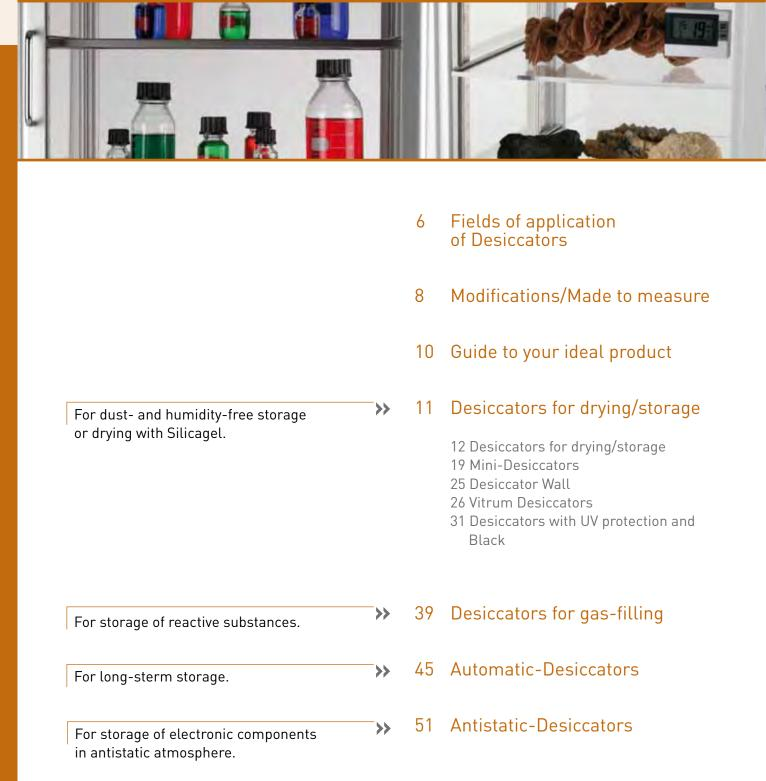
We also would like to satisfy your needs and ideas that cannot be covered by our standard range of desiccators and glove boxes. Ask us and explain what you need. As a manufacturer, we are able to offer desiccators, drying cabinets and glove boxes as custom manufactures. This is easier and faster than you may expect – already starting with 1 piece.

Our experts are looking forward to new challenges!

Your

Volker Bohlender

Index with Selection aid





For quick drying of substances and 02/C02-free storage	▶ 57	Vacuum-Desiccators
For safe handling of contaminated substances.	≫ 61	Glove Boxes/ Extractor Hoods
		62 Glove Boxes 76 Extractor Hoods

77 Accessories

87 **Technical Information**

88 Drying performance 96 Effective and utility space 97 Cleaning, assembly of shelves 98 Stacking of desiccators, safe wall-mounting 99 Efficient use of Silicagel 100 Optimise drying performance 101 Cable lead-ins 102 Gas Dosing Controller 103 Gas-Saving Valve 104 Iris Ports, Closing lid for glove port 107 Materials

105 Company

Fields of application of Desiccators.

Appropriate solutions for any requirements

SICCO Desiccators and drying cabinets are used in different sectors. Available in different sizes as well as with a maximum of flexibility and functionality, they are covering the full spectrum of protected drying and storage. Discover the large choice by means of some real life examples...



Electrical industry: Protected temporary storage of electronic components.

For example SICCO Antistatic-Desiccators that protect sensitive electronic components such as boards against humidity and particles from the ambient air and in antistatic atmosphere.



Photographic industry: Reliable equipment storage.

For example the SICCO Maxi 2-Desiccator that is ideal for long-time storage of sensitive photo equipment and optical components in best possible conditions.



Tobacco industry: Product-friendly long-term storage of tobacco and paper.

For example the SICCO Auto-Star-Desiccator for automatic drying at constant humidity between 20 and 30%.



Metallography: Stable storage of minerals and stones.

For example the SICCO Maxi 1-Desiccator as robust depository with a frame made of aluminium profiles and shelves made of stainless steel for a total overload up to 160 kilos.

7



Museums and galleries: Safe keeping of valuable pictures and virtu.

For example the SICCO Super-Big-Star-Desiccator with conserving effect, including hygrometer and tubing with quick couplings for gas-filling with pre-dried air.



Medicine: Protection of sensitive tissue samples.

For example the SICCO Maxi 1-Desiccator that is usable with up to 34 shelves and a temperature resistance of -20°C up to +70°C.



Industry/Laboratory: Safe storage of retained samples.

For example the SICCO Super-Star-Desiccator that is usable with up to 26 acrylic glass shelves, circular rubber seal and cylinder lock.



Industry:

Space-saving and dry storage of labels.

For example the SICCO Maxi 1-Desiccator that is usable with up to 34 shelves, tray and hygrometer.



Laboratory:

Non-hazardous storage of bottles with toxic substances.

For example with the SICCO Maxi 2-Desiccator that has two separate compartments with door, tray and hygrometer.

The SICCO range already offers many options and a wide range of accessories for different applications. Moreover, we offer you to adapt our standard products according to your requirements. Sometimes it is only a small detail that has to be modified or added such as a modified door stop or additional entry ports.

Your benefit is an individual product as well as fast availability due to short-term realization of the modification. And what is your special request? We will be pleased to assist you: Just give us a call **+49 (0) 9346 9286-0** or send us the enclosed "Made to measure"-sheet by fax.

Standard





A big clap instead of the split door for the supreme chamber.

Open-minded for your plans: A closing device with gas-pressure spring instead of a traditional hinge-joint.

ileeo







Open for new possibilities - for example a desiccator wall with additional ports for one pair of gloves per compartment.



Flexible: additional cable lead-ins can be placed freely, whether for further electronic devices or the insertion of probes and tubes.

Or 100 Percent Individuality: Made to measure



The SICCO standard product range already covers many extras and special requests. You are looking, however, for a special solution. Something that even BOHLENDER does not have in stock?

In this case we as a manufacturer offer "made to measure"-service. Just talk to our experts about your ideas, we will be glad to assist you – beginning with the construction and realizing manufacture exactly as per your request, starting with 1 piece. We only need a drawing (an approximate draft is enough) and some information.

Just give us a call **+49 (0) 9346 9286-0** or send us the enclosed "Made to measure"-sheet by fax. We will contact you to discuss details. Afterwards, you will receive our non-binding and cost-free quotation.

Check-list for your Desiccator "made to measure":

- » What is the application the desiccator is used for?
- » Which outside dimensions should your desiccator have?
- » What should be stored?
- » What material do you need for the desiccator panels?
- » How many shelves do you need?
- » What is the maximum expected weight? Per shelf, per desiccator?
- » Which accessories do you need (lock, connectors for gas-filling ...)?
- » How many desiccators do you need?
- » What is the maximum budget you would like to spend per desiccator?



9

You are not sure what is the best SICCO product for your purpose? No problem: In this chart you will find the ideal product concerning application and requested size.

	YOUR REQUIRED SPACE			
	Mini	Star	Big	Maxi
YOUR REQUIREMENTS	max. 212x162x180 mm (W x H x D) per compartment	max. 260x480x330 mm (W x H x D) per compartment	max. 495x500x540 mm (W x H x D) per compartment	max. 495x1.030x540 mm (W x H x D) per compartment
Humidity- and dust-free storage or drying of objects and/or substances	Mini-Desiccators Basic, Page 19 Mini-Desiccators Premium, Page 20	Star-Desiccator, Page 12 Star-Desiccator Horizontal, Page 13 Tower-Star-Desiccator, Page 13 Star-Desiccator Double, Page 17	Big-Star-Desiccator, Page 14 Big-Star-Desiccator Low, Page 16 Desiccator-Wall, Page 25	Maxi-Desiccator Horizontal, Page 14 Maxi 1-Desiccator, Page 15 Maxi 2-Desiccator, Page 15
Additionally temperature adjustable through heating with air circulation		Star-Thermo-Desiccator, Page 18		
Additional safety through integrated lock	Mini-Desiccators Secure Box, Page 21			
Mobile version with handy grip	Mini-Desiccators Mobile, Page 22			
Insertion of hot materials (up to 300°C) or especially aggressive media	Mini-Vitrum Desiccators, Page 29	Star-Vitrum-Desiccator, Page 26 Star-Vitrum-Desiccator Horizon- tal, Page 27	Big-Star-Vitrum-Desiccator, Page 27	Maxi 1-Vitrum-Desiccator, Page 28 Maxi 2-Vitrum-Desiccator, Page 28
Storage of light-sensitive substances	Mini-Desiccators Protect, Pages 33-34	Star-Desiccator Protect, Page 31	Big-Star-Desiccator Protect, Page 32	Maxi 1-Desiccator Protect, Page 32 Maxi 2-Desiccator Protect, Page 33
Storage of substances to the ex- clusion of light and UV radiation	Mini-Desiccators Black, Page 38	Star-Desiccator Black, Page 35	Big-Star-Desiccator Black, Page 36	Maxi 1-Desiccator Black, Page 36 Maxi 2-Desiccator Black, Page 37
Storage of reactive subs- tances respectively toxic chemicals with gas-filling equipment	Mini-Desiccators for gas-filling, Page 44	Super-Star-Desiccator, Page 40 Super-Star-Desiccator Vitrum, Page 41	Super-Big-Star-Desiccator, Page 42	Super-Maxi 1-Desiccator, Page 42 Super-Maxi 2-Desiccator, Page 43
Long-term storage with automatic drying at constant humidity between 20 and 30%		Auto-Star-Desiccator, Page 47 Auto-Star-Desiccator Vitrum, Page 48	Auto-Big-Star-Desiccator, Page 48 Auto-Desiccator-Wall, Page 50	Auto-Maxi 1-Desiccator, Page 49 Auto-Maxi 2-Desiccator, Page 49
Storage of electronic components in antistatic atmosphere	Mini-Desiccators Antistatic, Page 54	Star-Desiccator Antistatic, Page 52	Big-Star-Desiccator Antistatic, Page 52 Desiccator-Wall Antistatic, Page 55	Maxi 1-Desiccator Antistatic, Page 53 Maxi 2-Desiccator Antistatic, Page 53
Storage of sensitive products in vacuum for especially quick drying		Vacuum-Desiccators, Pages 58-60		
Safe working with sensitive mixtures in isolated atmosphere		Glove Boxes and Extrac	tor Hoods, from page 62	

Your requirement is not part of the list? Through the modification of our standard range and our "made to measure"-service, we will find the best solution for any enquiry. Let us know your wishes: either through the enclosed enquiry form or with a call on **+49 (0) 9346 9286-0**. We are looking forward to talking to you!

SICCO Desiccators for drying/storage

SICCO Desiccators are designed for storing or drying humidity sensitive products using Silicagel. The tight fitting door protects the contents from contamination of the atmosphere. The controlled environment inside the desiccators is ideal for storing reference materials, retained samples, metallographic specimen, tobacco and DNA samples.

Feature Summary

- » Reinforced aluminium frame with acrylic or borosilicate glass panels
- » Door with magnetic catch and circular rubber seal
- Non-slip rubber feet or four casters (two of the casters with brakes)
- » Easy to read electronic hygrometer

- » Variable height shelves made of polycarbonate, stainless steel or aluminium
- » Telescopic shelves
- » Desiccant tray
- » Star-Desiccators include Silicagel





11



SICCO BENEFITS

- » reinforced aluminium frame with acrylic panels
- » door with magnetic catch and circular rubber seal
- » easy to read electronic hygrometer
- » variable height shelves
- » telescopic shelves
- » non-slip rubber feet

SICCO Star-Desiccator

Panels:	Material:	Temperature resistance:	Use:	Stand:
clear	PMMA	-20 °C to +70 °C	normal pressure	rubber feet

Specification:

Aluminium frame with panels made of acrylic glass, including four shelves made of polycarbonate, tray, hygrometer and desiccant, usable with up to 26 shelves, stackable.

Cat. No.:	V 1871-07
Overall dimensions* WxHxD mm	310 x 525 x 375
Usable interior space WxHxD mm	260 x 480 x 330
Capacity liters	51
Weight kg/approx.	7
Maximum all-over load per shelf	10
Total all-over load ^{kg}	30



You do not have much space on your worktop and would like to stack your desiccators safely?



BESTSELLER



 $\ensuremath{^*\textsc{Overall}}$ dimensions are indicated as follows: width including hinge, height starting from base, depth without handle

SICCO Tower-Star-Desiccator					
Panels: clear	Material: PMMA	Temperature resistance: -20 °C to +70 °C	Use: normal pressure	Stand: rubber feet	
		ame with panels made of a carbonate, tray, hygromete tackable.	, , , , , , , , , , , , , , , , , , , ,		
	Cat. No.:		V 1938-07		
	Overall dime WxHxD mm	nsions*	310 x 735 x 375		
	Usable interi WxHxD mm	or space	260 x 690 x 330		
	Capacity liters		73		
	Weight kg/approx.		8		
	Maximum all	-over load per shelf	10		
	Total all-over kg	load	40		



SICCO Star-Desiccator Horizontal

Panels:	Material:	Temperature resistance:	Use:	Stand:
clear	PMMA	-20 °C to +70 °C	normal pressure	rubber feet

Specification:

Aluminium frame with panels made of acrylic glass, including two shelves made of polycarbonate, tray, hygrometer and desiccant, usable with up to 13 shelves, stackable, door opens forward.

Cat. No.:	V 1899-07
Overall dimensions* WxHxDmm	525 x 340 x 375
Usable interior space WxHxDmm	480 x 260 x 330
Capacity liters	51
Weight kg/approx.	7
Maximum all-over load per shelf	1,5
Total all-over load	30

Applications:

Especially suitable for wide products such as A3 sheets or conductor boards.







13

Panels:	Material:	Temperature resistance:	^{Use:}	Stand:
clear	PMMA	-20 °C to +70 °C	normal pressure	rubber feet
		rame with panels made of ac nless steel, tray and hygrom	, , ,	

Cat. No.:	V 1835-07
Overall dimensions:* W x H x D mm	1080 x 555 x 580
Usable interior space W x H x D mm	1030 x 500 x 500
Capacity liters	311
Weight kg/approx.	29
Maximum all-over load per shelf kg	30
Total all-over load ^{kg}	160

Applications:

Especially suitable for wide products such as paper sheets. Swing-up door for easy loading. Easy placement in shelves due to low height.





SICCO Big-Star-Desiccator

	.				
Panels: clear	Material: PMMA	Temperature resistance: -20 °C to +70 °C	Use: normal pressure	Stand: rubber feet	
	Specification: Aluminium frame with panels made of acrylic glass, including two shelves made of stainless steel, tray and hygrometer, usable with up to 8 shelves.				
	Cat. No.: V 1896-07				
	Overall dimensions* Wx Hx D mm		560 x 560 x 580		
	Usable interi WxHxDmm	or space	495 x 500 x 540		
	Capacity liters		156		
	Weight kg/approx.		18		
	Maximum all	-over load per shelf	30		
	Total all-over	load	80		





SIC	CO Maxi 1-	Desiccator			
Panels: clear	Material: PMMA	Temperature resistance: -20 °C to +70 °C	Use: normal pressure	Stand: casters	
<mark>Specification:</mark> Aluminium frame with panels made of acrylic glass, including four shelves made of stainless steel, tray and hygrometer, four casters, usable with up to 17 shelves.					
	Cat. No.:		V 1852-01		
	Overall dime	nsions*	560 x 1150 x 580		
	Usable inter WxHxDmm	or space	495 x 1030 x 540		
	Capacity liters		311		
	Weight kg/approx.		30		
	Maximum al	-over load per shelf	30		
	Total all-ove	r load	160		





SICCO Maxi 2-Desiccator

Panels: clear	Material: PMMA	Temperature resistance: -20 °C to +70 °C	Use: normal pressure	Stand: casters
	and two doo	rame with panels made of a rs, including four shelves n rometers, four casters, usa t.	nade of stainless steel, t	two trays
	Cat. No.:		V 1853-01	
	Overall dime WxHxD mm	ensions*	560 x 1150 x 580	
	Usable inter WxHxDmm	ior space	495 x 500 x 540 pe	er compartment
	Capacity liters		156 per compartment	
	Weight kg/approx.		34	
	Maximum al	l-over load per shelf	30	
	Total all-ove	r load	80 per compartment	

BESTSELLER



SICCO Big-Star Desiccator Low

	-			
Panels: clear	Material: PMMA	Temperature resistance: -20 °C to +70 °C	Use: normal pressure	Stand: Rubber feet
		rame with panels made of a inless steel, tray and hygror	, , , , , , , , , , , , , , , , , , , ,	
	Cat.No.:		V 1897-07	
	Overall dime W x H x D mm	nsions*	550 x 330 x 580	
	Usable inter W x H x D mm	ior space	495 x 250 x 500	
	Capacity liters		91	
	Weight kg/ approx.		13	
	Maximum al	l-over load per shelf	30	
	Total all-ove	r load	80	



Applications:

Especially suitable for wide products such as paper sheets. Placement in shelves due to low height. Storage of standard laboratory glass bottles up to 1000 ml possible.

SICCO Dolly Desiccator

Pan	iels:	Material:	Temperature resistance:	Use:	Stand:
cle	ear	PMMA	-20 °C to +70 °C	normal pressure	casters

Specification:

Aluminium frame with panels made of acrylic glass, work top made of aluminium, including four shelves made of stainless steel, tray and hygrometer, four casters (two of them with brakes), lateral bow-type handle, usable with up to 28 shelves.

Cat. No.:	V 1760-07
Overall dimensions* WxHxD mm	600 x 900 x 430
Usable interior space WxHxD mm	550 x 850 x 350
Capacity liters	195
Weight kg/ approx.	27
Maximum all-over load per shelf kg	30
Total all-over load ^{kg}	160

Applications:

Aluminium work top usable as storage space during setting and removal as well as enlargement of existing work space. By means of the bow-type handle and the smooth-running casters, the loaded wagon can be moved easily through pushing and pulling it. Low depth for the use in tight spaces.







SICCO Star Desiccator Double

Panels: clear	Material: PMMA	Temperature resistance: -20 °C to +70 °C	Use: normal pressure	Stand: Rubber feet
	including fou	ame with panels made of s r shelves made of stainles p to 26 shelves, stackable	s steel, hygrometer and	
NEW	Cat.No.:		V 1930-07	
	Overall dimen W x H x D mm	sions*	630 x 520 x 375	
	Usable interio W x H x D mm	r space	570 x 480 x 330	
	Capacity liters		106	
	Weight kg/ approx.		13	
	Maximum all-	over load per shelf	10	
	Total all-over	load	30	

Applications:

Especially suitable for wide products such as A3 sheets or conductor boards. The doors can be easily opened right- and left-hand-sided, for easy loading and unloading. The bar on the left door serves as stopper for the door sealing.



SICCO Star-Thermo-Desiccator

Panels:	Material:	Temperature resistance:	Use:	Stand:
clear	PMMA/Glass	-20 °C to +70 °C	normal pressure	rubber feet

Specification:

Aluminium frame with 2-pane-insulation (inside glass, outside acrylic glass), including four shelves made of acrylic glass, usable with up to 26 shelves. Integrated heating (850 W) with temperature sensor and air circulation. Electrical power connection 230 V / 50 Hz is required.



CatNo.:	V 1830-07
Overall dimensions* W x H x D mm	310 x 630 x 420
Usable interior space W x H x D mm	260 x 480 x 330
Addi. place requirement for heating mm	80 back side
Capacity liters	55
Weight kg, approx.	16
Maximum all-over load per shelf	2,5
Maximum all-over load ^{kg}	10
Temperature Setting	Room temperature plus 5 °C up to max. + 60 °C
Setting accuracy	1°C
Deviation of temperature	approx. +/- 1,75 °C at 40 °C
Heating system	air circulation
Power consumption	850 W
Power connection	230 V / 50 Hz

Applications:

Ideal for warming of samples and substances in order to reduce reaction times or for temporary storage at constant ambient temperature.

The SICCO Heating with Air Circulation - how it works:

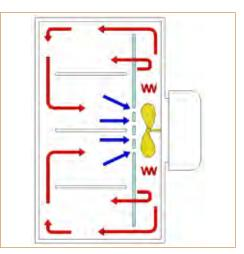
The fan on the back side sucks in the air inside the desiccator and blows it over the heating spiral. At the same time, the warmed air flows back into the desiccator. This air circulation provides an even heating of the interior space.

The temperature sensor inside monitors continuously the actual temperature. Once the temperature has reached the set value, the heating is switched off. The fan keeps on working for providing best heat distribution.

As soon as the internal temperature drops 2 $^{\rm o}{\rm C}$ below the set value, the heating is switched on again automatically.









BESTSELLER

SICCO Mini-Desiccators Basic

Panels: clear

	Material: Polycarbonate	Temperature resistance -35 °C to +70 °C		pressure
	<mark>Version Mini 1:</mark> Polycarbonate, one	compartment, includ	ing desiccant,	stackable
Α	Cat. No.:		V 1850-01	
	Overall dimensions W x H x D mm		221 x 183 x	×214
	Usable interior space W x H x D mm	•	212 x 162 x	×180
	Capacity liters		6,2	
	Weight ^{kg}		0,9	
	Total all-over load		3	

Version Mini 2:

Polycarbonate, two permanently fixed compartments, including desiccant, stackable.

В

Cat. No.:	V 1850-02	
Overall dimensions W x H x D mm	221 x 362 x 214	
Usable interior space W x H x D mm	212 x 162 x 180 per compartment	
Capacity liters	6,2 per compartment	
Weight ^{kg}	1,8	
Total all-over load	3 per compartment	

Version Mini 3:

С

Polycarbonate, three permanently fixed compartments, including desiccant, stackable.

Cat. No.:	V 1850-03
Overall dimensions W x H x D mm	221 x 540 x 214
Usable interior space W x H x D mm	212 x 162 x 180 per compartment
Capacity liters	6,2 per compartment
Weight ^{kg}	2,7
Total all-over load	3 per compartment



Mini Vitrum Desiccator made of borosilicate glass Page 29









19

SICCO Mini-Desiccators Premium

Panels: clear		Material: Polycarbonate	Temperature resistance -35 °C to +70 °C	e: Use: normal pressure	
			compartment, incluc rubber feet, stackab	ding two shelves, hygrometer and ble.	i
	Α	Cat. No.:		V 1950-01	
		Overall dimensions W x H x D mm		221 x 183 x 214	
		Usable interior space W x H x D mm	•	212 x 162 x 180	
		Capacity liters		6,2	
		Weight ^{kg}		0,9	
		Maximum all-over lo	ad per shelf	2	
		Total all-over load kg		3	

Version Mini 2:

Polycarbonate, two permanently fixed compartments, including four shelves, two hygrometers and desiccant, non-slip rubber feet, stackable.

В	Cat. No.:	V 1950-02
	Overall dimensions W x H x D mm	221 x 362 x 214
	Usable interior space W x H x D mm	212 x 162 x 180 per compartment
	Capacity liters	6,2 per compartment
	Weight ^{kg}	1,8
	Maximum all-over load per shelf	2
	Total all-over load	3 per compartment

Version Mini 3:

Polycarbonate, three permanently fixed compartments, including six shelves, three hygrometers and desiccant, non-slip rubber feet, stackable.

С	Cat. No.:	V 1950-03
	Overall dimensions W x H x D mm	221 x 540 x 214
	Usable interior space W x H x D mm	212 x 162 x 180 per compartment
	Capacity liters	6,2 per compartment
	Weight ^{kg}	2,7
	Maximum all-over load per shelf ^{kg}	2
	Total all-over load ^{kg}	3 per compartment









SICCO Mini-Desiccator Secure Box Basic

Material: Polycarbonate	Temperature resistance: -35 °C to +70 °C	Use: normal pressure	
<mark>Specification:</mark> Polycarbonate, lockable, including desiccant, stackable.		ant, stackable.	
Cat. No.:		V 1847-06	
Overall dimensions	3	221 x 183 x 214	
Usable interior spa W x H x D mm	ce	212 x 162 x 180	
Capacity liters		6,2	
Weight ka		0,9	
Total all-over load		3	
	Polycarbonate Specification: Polycarbonate, loc Cat. No.: Overall dimensions W x H x D mm Usable interior spa W x H x D mm Capacity Liters Weight kg Total all-over load	Polycarbonate -35 °C to +70 °C Specification: Polycarbonate, lockable, including desice Cat. No.: Overall dimensions Wx H x D mm Usable interior space Wx H x D mm Capacity Uiters Weight Kg Total all-over load	Polycarbonate -35 °C to +70 °C normal pressure Specification: Polycarbonate, lockable, including desiccant, stackable. Cat. No.: V 1847-06 Overall dimensions 221 x 183 x 214 Usable interior space 212 x 162 x 180 W X H x D mm 6,2 Uitters 6,2 Weight 0,9 kg 3



SICCO Mini-Desiccator Secure Box Premium

Panels:	Material:	Temperature resistance:	Use:
clear	Polycarbonate	-35 °C to +70 °C	normal pressure
	Specification:		

Safe storage of consumables, very handy.

Polycarbonate, lockable, including two shelves, hygrometer and desiccant, non-slip rubber feet, stackable.

Cat. No.:	V 1947-06
Overall dimensions W x H x D mm	221 x 183 x 214
Usable interior space W x H x D mm	212 x 162 x 180
Capacity liters	6,2
Weight ^{kg}	0,9
Maximum all-over load per shelf	2
Total all-over load ^{kg}	3

Applications:

Safe storage of consumables, very handy.





Drying properties Please read our information on pages 88-95.

Material: Temperature resistance: Use: -35 °C to +70 °C Polycarbonate normal pressure Specification: Polycarbonate, with practical handle, including desiccant. Cat. No.: V 1848-06 **Overall dimensions** 221 x 183 x 214 WxHxDmm Usable interior space 212 x 162 x 180 W x H x D mm Capacity 6,2 liters Weight 1,0 kg Total all-over load 3 kg



SICCO Mini-Mobile-Desiccator Premium

Panels:	Material:	Temperature resistance:	Use:	
clear	Polycarbonate	-35 °C to +70 °C	normal pressure	

Specification:

Polycarbonate, with practical handle, including two shelves, hygrometer and desiccant, non-slip rubber feet.

Cat. No.:	V 1948-06
Overall dimensions WxHxDmm	221 x 183 x 214
Usable interior space W x H x D mm	212 x 162 x 180
Capacity liters	6,2
Weight kg	1,0
Maximum all-over load per shelf	2
Total all-over load	3





You are looking for a lightweight desiccator? Our Mini-Desiccators have tight dimensions and can be easily transported due to their light weight.



*Overall dimensions are indicated as follows: width including hinge, height starting from base, depth without handle

Panels:

clear





Also made by BOHLENDER

Professional High-Performance Fluoroplastic Labware

Stirrer shafts, Magnetic stirring bars, Distributors for bottles or Tubes – these are just a few innovative BOLA products made of professional high-performance materials such as PTFE, PFA and FEP. For fast and safe working in your laboratory.



Ask for our catalogue free of charge.

 More than 250 pages with professional highperformance labware and tips of our experts
 Great selection and helpful service from BOHLENDER - as always

> Info-Hotline: +49 (0) 93 46-92 86 0 www.bola.de



SICCO	Desiccator	Wall
51000	Desiculor	TT GUL

Panels: clear	Material: PMMA	Temperature resistance: -20 °C to +70 °C	Use: normal pressure	Stand: casters	
	Specification:				
	six doors, inc	ame with panels made of a cluding six shelves made o four casters, usable with	f stainless steel, six tray	rs and six	
	Cat. No.:		V 1994-08		
	Overall dimen	sions*	1080 x 1870 x 580		
	Usable interio W x H x D mm	r space	495 x 500 x 540 per compartment		
	Capacity liters				
	Weight kg. approx		100		
	Maximum all-over load per shelf		30		
	Maximum all-	Maximum all-over load		80 per compartment	
	Total all-over	load	200		
	Ground clearance of lowest chamber		240		






What is done if humidity does not decrease?

Check if the door closes tightly or if the sealing is damaged. Regenerate your desiccant or increase its portion. Check if the hygrometer is working correctly.

page 99-100





SICCO Star-Vitrum-Desiccator

Panels: clear	Material: borosilicate 3.3	Temperature resistance: -70 °C to +150 °C	Use: normal pressure	Stand: rubber feet
	3.3, including four		eat-resistant borosilicate less steel, tray, hygrome stackable.	0
	Cat. No.:		V 1841-07	
	Overall dimensions	*	310 x 525 x 375	
	Usable interior spa WxHxD mm	Ce	260 x 480 x 330	
	Capacity liters		51	
	Weight kg/approx.		14	
	Maximum all-over	load per shelf	10	
	Total all-over load		30	

Applications:

Especially suitable for storing hot materials (max. 300°C), very good resistance compared to most acids and organic substances.

BESTSELLER





SICCO) Star-Vitru	m-Desiccato	or Horizontal	
Panels: clear	Material: borosilicate 3.3	Temperature resistance: -70 °C to +150 °C	Use: normal pressure	Stand: rubber feet
	3.3, including two	shelves made of alumi	at-resistant borosilicate nium, tray, hygrometer a stackable, door opens fo	nd
NEW	Cat. No.:		V 1821-07	
	Overall dimensions	;*	525 x 340 x 375	
	Usable interior spa WxHxD mm	ce	480 x 260 x 330	
	Capacity liters		51	
	Weight kg/approx.		12	
	Maximum all-over	load per shelf	10	
	Total all-over load		30	

Applications:

Especially suitable for storing hot materials (max. 300° C), very good resistance compared to most acids and organic substances.







Stable Desiccators

Because of the aluminium frame and fiber-glass reinforced corner connections, the SICCO Desiccators are specially stable but also lightweight which is ideal for our application.

Staff Member Forensic Unit

SICCO Big-Star-Vitrum Desiccator

nels: ear	Material: borosilicate 3.3	Temperature resistance: -70 °C to +150 °C	Use: normal pressure	Stand: rubber feet
	Specification:			
		shelves made of stainle	at-resistant borosilicate ess steel, tray and hygro	•
	Cat. No.:		V 1844-07	
	Overall dimensions	5*	560 x 560 x 580 495 x 500 x 540	
	Usable interior spa WxHxDmm	ce		
	Capacity liters Weight kg/approx.		156 22	
	Maximum all-over kg	load per shelf	30	
	Total all-over load		80	



Drying properties Please read our information on pages 88-95.

Panels: clear	Material: borosilicate 3.3	Temperature resistance: -70 °C to +150 °C	Use: normal pressure	Stand: casters
	3.3, including fou	with panels made of hea ır shelves made of stainlı ble with up to 34 shelves	ess steel, tray and hygr	
	Cat. No.:		V 1846-07	
	Overall dimension WxHxD mm	s*	560 x 1150 x 580	
	Usable interior sp WxHxD mm	ace	495 x 1030 x 540	
	Capacity liters		311	
	Weight		0.7	
	kg/approx.		37	
		land nov shalf	37 30	



SICCO Maxi 2-Vitrum-Desiccator

Panels:	Material:	Temperature resistance:	Use:	Stand:
clear	borosilicate 3.3	-70 °C to +150 °C	normal pressure	casters

Specification:

Aluminium frame with panels made of heat-resistant borosilicate glass 3.3, two compartments and two doors, including four shelves made of stainless steel, two trays and two hygrometers, four casters, usable with up to 17 shelves per compartment.

Cat. No.:	V 1845-07
Overall dimensions* WxHxDmm	560 x 1150 x 580
Usable interior space WxHxDmm	$495 \times 500 \times 540$ per compartment
Capacity liters	156 per compartment
Weight kg/approx.	42
Maximum all-over load per shelf kg	30
Total all-over load kg	80 per compartment

Applications:

Especially suitable for storing hot materials (max. 300°C), very good resistance compared to most acids and organic substances.





*Overall dimensions are indicated as follows: width including hinge, height starting from base, depth without handle

SICCO	Mini-	Vitrum	Desiccat	hor
31660			DESILLA	U

anels: : lear	Material: borosilicate 3.3	Temperature resistance: -70 °C to +120 °C	Use: normal pressure	Stand: rubber feet
	including one shel		at-resistant borosilicate ygrometer and desiccant	•
	Cat. No.:		V 1811-07	
NEW	Overall dimensions	*	220 x 183 x 214	
	Usable interior spa WxHxD mm	Ce	200 x 170 x 180	
	Capacity liters		6	
	Weight kg/approx.		2	
	Maximum all-over loa	ad per shelf	2	
	Total all-over load kg		3	

Applications:

Especially suitable for storing hot materials (max. 300 °C), very good resistance compared to most acids and organic substances.





SICCO offers custom manufacture.

Every lab is different. By offering an extensive range of established and sophisticated standard solutions we take into account the varied requirements of the respective branches and sectors.

But maybe you are looking for something special? Something that is not included in our standard product range?

In that case we are able to offer an individual custom manufacture. This is easier and faster than you may expect. Discuss your idea with our professionals. They will give advise and support during design. Finally, your idea will become real: We produce as per your requirements and in compliance with the chosen raw materials – already from 1 piece.

We only need a drawing (a sketch is sufficient) and some further information.

» You have a special request?

Give us a call: +49 (0) 93 46-92 86-0.



SICCO Star-Desiccator Protect

Panels:	Material:	Temperature resistance:	Use:	Stand:
orange	PMMA	-20 °C to +70 °C	normal pressure	rubber feet
orange	PMMA	-20 °C to +70 °C	normal pressure	rubber feet

Specification:

Aluminium frame, orange panels made of acrylic glass reduce light incidence and protect against ultraviolet radiation, including four shelves made of polycarbonate, tray, hygrometer and desiccant, usable with up to 26 shelves, stackable.

Cat. No.:	V 1879-07
Overall dimensions* WxHxD mm	310 x 525 x 375
Usable interior space WxHxD mm	260 x 480 x 330
Capacity liters	51
Weight kg/approx.	7
Maximum all-over load per shelf	10
Total all-over load	30

Applications:

Especially suitable for the storage of light-sensitive substances.









SICCO Big-Star-Desiccator Protect

51000	J Dig-Jia		TOLECT	
Panels: orange	Material: PMMA	Temperature resistance: -20 °C to +70 °C	Use: normal pressure	Stand: rubber fee t
	dence and pr	rame, orange panels made rotect against ultraviolet ra steel, tray and hygrometer,	diation, including two s	helves made
	Cat. No.:		V 1926-07	
	Overall dime WxHxD mm	nsions*	560 x 560 x 580	
	Usable interi WxHxD mm	or space	495 x 500 x 540	
	Capacity liters		156	
	Weight kg/approx.		18	
	Maximum all	l-over load per shelf	30	
	Total all-ove	r load	80	

SICCO	Maxi	1-Desiccator Protect

anels: range	Material: PMMA	Temperature resistance: -20 °C to +70 °C	Use: normal pressure	Stand: casters
	incidence an	ame, orange panels made d protect against ultraviole nless steel, tray and hygrol s.	et radiation, including fo	ur shelves
	Cat. No.:		V 1927-07	
	Overall dime WxHxDmm	nsions*	560 x 1150 x 580	
	Usable interi WxHxDmm	or space	495 x 1030 x 540	
	Capacity liters		311	
	Weight kg/approx.		30	
	Maximum all	-over load per shelf	30	
	Total all-ove	load	160	

Applications:

Especially suitable for the storage of light-sensitive substances.



SICCO INNOVATION

Suspension arrangements and Rails

The rail system of the Star Desiccators is equipped with a consecutive numeration for an easy and fast positioning of the shelves.

page 9



*Overall dimensions are indicated as follows: width including hinge, height starting from base, depth without handle

51000		Desicutor i i		
Panels: orange	Material: PMMA	Temperature resistance: -20 °C to +70 °C	Use: normal pressure	Stand: casters
	incidence an and two doo	rame, orange panels made o d protect against ultraviole rs, including four shelves m rometers, four casters, usat t.	t radiation, two compart ade of stainless steel, t	tments two trays
	Cat. No.:		V 1928-07	
	Overall dime	nsions*	560 x 1150 x 580	
	Usable inter WxHxDmm	ior space	495 x 500 x 540 pe	r compartment
	Capacity liters		156 per compartment	
	Weight kg/approx.		34	
	Maximum al	l-over load per shelf	30	
	Total all-ove	r load	80 per compartment	

SICCO Maxi 2-Desiccator Protect

BESTSELLER





What is done if humidity does not decrease?

Check if the door closes tightly or if the sealing is tion. Check if the hygrometer is working correctly.

Electro chemist

Light-protected storage

>> Due to their orange panels, the Desiccators Protect are perfectly suitable for the storage of UV sensitive electronic components such as light-sensitive resistors. ~

0,9

3

SICCO Mini-Desiccator Protect Basic

Panels: Drange	Material: Polycarbonate	Temperature resistance: -35 °C to +70 °C	Use: normal pressure	
	0 1 5	onate reduces light inci tion, including desiccan	dence and protects against t, stackable.	
	Cat. No.:	· · ·	V 1842-06	
	Cat. No.: Overall dimension W x H x D mm	ns	V 1842-06 221 x 183 x 214	
	Overall dimension			
	Overall dimension W x H x D mm Usable interior sp		221 x 183 x 214	



Drying properties Please read our information on pages 88-95. 33

Weight

Total all-over load

kg

kg

SICCO Mini-Desiccator Protect Premium

Panels: orange	Material: Polycarbonate	Temperature resistance: -35 °C to +70 °C	Use: normal pressure	
	0,1,2	onate reduces light inci including two shelves, l :kable.		
	Cat. No.:		V 1942-06	
	Overall dimension	ns	221 x 183 x 214	
	Usable interior sp W x H x D mm	oace	212 x 162 x 180	
	Capacity liters		6,2	
	Weight kg		0,9	
	Maximum all-ove	r load per shelf	2	
	Total all-over loa	d	3	





Mini-Desiccators

Because of the injection molding production, different materials can be used. So the Mini-Desiccators are specially versatile.



*Overall dimensions are indicated as follows: width including hinge, height starting from base, depth without handle



SICCO Star-Desiccator Black

Panels: black	Material: PMMA	Temperature resistance: -20 °C to +70 °C	Use: normal pressure	Stand: rubber feet		
	incidence and including four	Specification: Aluminium frame, panels made of black acrylic glass prevent light incidence and protect against ultraviolet radiation, high-gloss surfaces, including four shelves made of polycarbonate, tray, hygrometer and desiccant, usable with up to 26 shelves, stackable.				
	Cat. No.:		V 1891-07			
	Overall dimens	ions*	310 x 525 x 375			
	Usable interior WxHxD mm	Usable interior space W XH XD mm 260 x 480 x 330 Capacity liters 51				
	Weight kg/approx. 7					
	Maximum all-o	Maximum all-over load per shelf				
Total all-over load 30						

Applications:

Especially for the storage of substances to the exclusion of light transmission and ultraviolet radiation.





35

	-	r-Desiccator E				
Panels: black	Material: PMMA	Temperature resistance: -20 °C to +70 °C	Use: normal pressure	Stand: rubber feet		
	Specification:					
	incidence and including two	Aluminium frame, panels made of black acrylic glass prevent light incidence and protect against ultraviolet radiation, high-gloss surfaces, including two shelves made of stainless steel, tray and hygrometer, usable with up to 8 shelves.				
	Cat. No.:		V 1939-07			
	Overall dimen WxHxD mm	sions*	560 x 560 x 580			
	Usable interio	r space	495 x 500 x 540			
	W x H x D mm		495 X 500 X 540			
			156			
	WxHxDmm Capacity					
	W x H x D mm Capacity liters Weight kg/approx.	over load per shelf	156			



SICCO Maxi 1-Desiccator Black

nels: ack	Material: PMMA	Temperature resistance: -20 °C to +70 °C	Use: normal pressure	Stand: casters	
	incidence an including fou	Specification: Aluminium frame, panels made of black acrylic glass prevent light incidence and protect against ultraviolet radiation, high-gloss surfaces, including four shelves made of stainless steel, tray and hygrometer, four casters, usable with up to 17 shelves.			
	Cat. No.:		V 1936-07		
	Overall dimen	nsions*	560 x 1150 x 580		
	Usable interi WxHxD mm	or space	495 x 1030 x 540		
	Capacity liters		311		
	Weight kg/approx.		30		
	Maximum all	-over load per shelf	30		
	Total all-over	load	160		





*Overall dimensions are indicated as follows: width including hinge, height starting from base, depth without handle

SICCO Maxi 2-Desiccator Black						
Panels: black	Material: PMMA	Temperature resistance: -20 °C to +70 °C	Use: normal pressure	Stand: casters		
	Specification: Aluminium frame, panels made of black acrylic glass prevent light incidence and protect against ultraviolet radiation, high-gloss surfaces, two compartments and two doors, including four shelves made of stainless steel, two trays and two hygrometers, four casters, usable with up to 8 shelves per compartment.			ourfaces, of stainless		
	Cat. No.:		V 1937-07			
	Overall dime	nsions*	560 x 1150 x 580			
	Usable interi WxHxD mm	or space	495 x 500 x 540 per	compartment		
	Capacity liters		156 per compartment			
	Weight kg/approx.	34				
	Maximum all-over load per shelf 30					
	Total all-ove	r load	80 per compartment			





How can you regenerate Silicagel?

Just put the tray with the desiccant for 90 minutes at 90-100° C in the oven. Attention: A microwave is unsuitable for this process.

nage 99

Material:Temperature resistance:Polycarbonate-35 °C to +70 °C

Panels: black

Black polycarbonate prevents light incidence and protects against ultraviolet radiation, including desiccant, stackable.

Use:

normal pressure

Cat. No.:	V 1840-06
Overall dimensions W x H x D mm	221 x 183 x 214
Usable interior space W x H x D mm	212 x 162 x 180
Capacity liters	6,2
Weight ^{kg}	0,9
Total all-over load	3





SICCO Mini-Desiccator Black Premium

Panels:	Material:	Temperature resistance:	Use:
black	Polycarbonate	-35 °C to +70 °C	normal pressure

Specification:

Black polycarbonate prevents light incidence and protects against ultraviolet radiation, including two shelves, hygrometer and desiccant, non-slip rubber feet, stackable.

Cat. No.:	V 1940-06
Overall dimensions W x H x D mm	221 x 183 x 214
Usable interior space W x H x D mm	212 x 162 x 180
Capacity liters	6,2
Weight ^{kg}	0,9
Maximum all-over load per shelf	2
Total all-over load ^{kg}	3







SICCO Desiccators for gas-filling

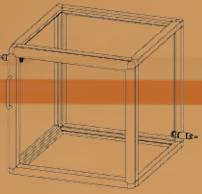
SICCO Desiccators for gas-filling provide ideal conditions for safe and secure storage of poisonous chemicals. Rare or inert gases like nitrogen can be introduced as soon as the door is closed tightly. Compared to the ambient air, the inert gas does not react with the stored substances.

Feature Summary

- » Two connections for gas-filling including quick couplings with self-sealing valves and hose
- » Non-slip rubber feet or four casters (two of the casters with brakes)
- » Extra large electronic hygrometer
- » Reinforced aluminium frame with acrylic or borosilicate glass panels

- » Door with magnetic catch, circular rubber seal, the Super-Star-Desiccator includes a cylinder lock
- » Variable height shelves made of polycarbonate, stainless steel or aluminium
- » Telescopic shelves







SICCO Super-Star-Desiccator

anels:	Material:	Temperature resistance:	Use:	Stand:	
clear	РММА	-20 °C to +70 °C	normal pressure	rubber feet	
	Specification:				
	Aluminium frame with panels made of acrylic glass, including four shelves				

Aluminium frame with panels made of acrylic glass, including four shelves made of polycarbonate, tray, hygrometer, desiccant, cylinder lock and hose (5 m) with two quick couplings for gas-filling, usable with up to 26 shelves, stackable.

Cat. No.:	V 1875-07
Overall dimensions* WxHxD mm	310 x 525 x 375
Addi. place requirement for coupling mm	150 per panel
Usable interior space WxHxD mm	260 x 480 x 330
Capacity liters	51
Weight kg/approx.	7
Maximum all-over load per shelf	10
Total all-over load ^{kg}	30
Bore diameter of quick coupling	Ø 6
Bore diameter in panels mm	Ø 16,5 – $\frac{\text{upper left front side}}{\text{lower right back side}}$







Panels: clear	Material: borosilicate 3.3	Temperature resistance: -20 °C to +150 °C	Use: normal pressure	Stand: rubber feet		
	Specification: Aluminium frame with panels made of heat-resistant borosilicate glass 3.3, including four shelves made of stainless steel, tray, hygrometer, desiccant, cylinder lock and hose (5 m) with two quick couplings for gas-filling, usable with up to 26 shelves, stackable.					
	Cat. No.: Overall dimensions		V 1825-07			
	WxHxD mm Addi. place require	ment for coupling	310 x 525 x 375 150 per panel			
	Usable interior spa WxHxD mm	ce	260 x 480 x 330 51 15 10 30			
	Capacity liters					
	Weight kg/approx.					
	Maximum all-over l	load per shelf				
	Total all-over load					
	Bore diameter of qu	lick coupling	06			
	Bore diameter in pa	inels	Ø 16,5 - upper left front side lower right back side			

SICCO Super-Star-Desiccator Vitrum

Applications:

The workspace is made of materials with good chemical resistance (aluminium, stainless steel, borosilicate glass) for storage of aggressive products.





Desiccators for gas-filling

We use SICCO Desiccators for the storage of electronic components until further treatment in order to protect them from dust and humidity. Through purging the interior with nitrogen, a real dry atmosphere is created which avoids damages through oxidisations.

Quality Agent Electronic Production





for Silicagel?

directly next to the Silicagel where humidity is absorbed most quickly.

page 99

Drying properties Please read our information on pages 88-95.

SIC	CO Super-	Big-Star-Desid	cator		
Panels: clear	Material: PMMA	Temperature resistance: -20 °C to +70 °C	Use: normal pressure	Stand: rubber feet	
Specification: Aluminium frame with panels made of acrylic glass, including two shelves made of stainless steel, tray, hygrometer and hose (5 m) with two quick couplings for gas-filling, usable with up to 8 shelves.					
	Cat. No.:		V 1935-07		
	Overall dimen	nsions*	560 x 560 x 580		
	Addi. place re	equirement for coupling	150 per panel		
	Usable interi WxHxD mm	or space	495 x 500 x 540 156 18		
	Capacity liters				
	Weight kg/approx.				
	Maximum all	-over load per shelf	30		
	Total all-over load		80		
Bore diameter of quick coupling Ø 6					
Bore diameter in panels Ø 16,5 – upper left front side umm					

SICCO Super-Maxi 1-Desiccator

Maximum all-over load per shelf

Bore diameter of quick coupling

Bore diameter in panels

Total all-over load

510	co Super-				
Panels: clear	Material: PMMA	Temperature resistance: -20 °C to +70 °C	Use: normal pressure	Stand: casters	
Specification: Aluminium frame with panels made of acrylic glass, including fou made of stainless steel, tray, hygrometer and hose (5 m) with two couplings for gas-filling, four casters, usable with up to 17 shelve					
	Cat. No.:		V 1932-01		
	Overall dimen	nsions*	560 x 1150 x 580		
	Addi. place ro	equirement for coupling	150 per panel		
	Usable interi WxHxD mm	or space	495 x 1030 x 540		
	Capacity liters		311		
	Weight kg/approx.		30		

30

160

Ø 6

Ø 16,5 – upper left front side lower right back side









kg

kg

mm

mm

SICCO Su	per-Maxi 2-Desiccator
0.000 0 0	

Panels: clear	Material: PMMA	Temperature resistance: -20 °C to +70 °C	Use: normal pressure	Stand: casters		
	Specification:					
	two doors, in hygrometers	Aluminium frame with panels made of acrylic glass, two compartments and two doors, including four shelves made of stainless steel, two trays, two hygrometers and hose (2x 5 m) with four quick couplings for gas-filling, four casters, usable with up to 8 shelves per compartment.				
	Cat. No.:		V 1933-01 560 x 1150 x 580 150 per panel 495 x 500 x 540 per compartment 156 per compartment 34 30 80 per compartment			
	Overall dimen	sions*				
	Addi. place re	quirement for coupling				
	Usable interio WxHxD mm	r space				
	Capacity liters					
	Weight kg/approx.					
	Maximum all-	over load per shelf				
	Total all-over	load				
		r of quick coupling	Ø 6 per compartment			
	Bore diamete	r in panels	Ø 16,5 – upper left front lower right back			





Fast drying without nitrogen By supplying pre-dried air from your compressed air system into the SICCO Desiccator for gas-filling, you can dry your products fast and favorably.



SICCO Mini-Desiccator for Gas-Filling Basic

Material: Polycarbonate	Temperature resistance: -35 °C to +70 °C	Use: normal pressure
	ncluding desiccant and s-filling, stackable.	hose (5 m) with two quick
t. No.:		V 1849-06
Overall dimensio W x H x D mm	15	221 x 183 x 214
Addi. place requir	rement for coupling	150
Usable interior sp W x H x D mm	ace	212 x 162 x 180
Capacity liters		6,2
Weight kg		0,9
Total all-over load	d	3





SICCO Mini-Desiccator for Gas-Filling Premium

SILLI	J MIIII-Des		as-riting riennum	
Panels: clear	Material: Polycarbonate	Temperature resistance: -35 °C to +70 °C	Use: normal pressure	
	,		ygrometer, desiccant and hose filling, non-slip rubber feet,	
	Cat. No.:		V 1949-06	
	Overall dimension W x H x D mm	IS	221 x 183 x 214	
	Addi. place requir	ement for coupling	150	
	Usable interior sp W x H x D mm	ace	212 x 162 x 180	
	Capacity liters		6,2	
	Weight kg		0,9	

2

3

Maximum all-over load per shelf

Total all-over load





kg

kg

*Overall dimensions are indicated as follows: width including hinge, height starting from base, depth without handle

Panels: **clear**

SICCO Automatic-Desiccators

With automatic drying that can maintain a constant humidity of between 20% and 30%, SICCO Automatic-Desiccators are suitable for long-term storage. Even frequent opening of the door is compensated automatically. They are the ideal solution for storing reference samples, electronics, photo equipment, papers, valuable cultural assets and much more.

Feature Summary

- » Automatic drying (manual regeneration of desiccant is not necessary)
- » Constant low interior humidity between 20% and 30%
- » Reinforced aluminium frame with acrylic or borosilicate glass panels
- » Easy to read electronic hygrometer

- » Non-slip rubber feet or four casters (two of the casters with brakes)
- » Variable height shelves made of polycarbonate, stainless steel or aluminium
- » Door with magnetic catch and circular rubber seal
- » Telescopic shelves







SICCO Electronic Dehumidification System -How it works:

The essential components of the drying unit are dustless, colour-changing desiccant beads and two fans.

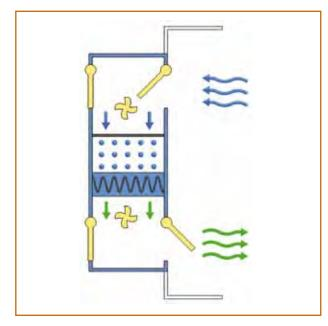
The automatic dehumidification and desiccant regeneration cycle operates continuously every 20 minutes as follows:

The circulating fan draws for 14 minutes interior chamber air across the desiccant and thus dehumidifies the chamber. During this phase, the one-way flap valves are open to the interior of the desiccator and closed to the exterior.

Afterwards the cirulating fan is stopped and the desiccant is heated electronically to initiate its regeneration. After one minute, the regeneration fan starts to operate and draws air in an opposite direction to the first fan. Due to the air flow, the one-way flap valves to the interior of the chamber are closed and the valves to the exterior environment are open. The desiccant is heated for another four minutes to release the captured moisture to the ambient air.

At the end of the cycle, the circulating fan operates for one minute with ambient air to cool down the desiccant to the ambient temperature. Then the cycle starts again.

Drying Cycle







SICCO	Auto-Star-Desiccator
21000	

iels: ear	Material: PMMA	Temperature resistance: -20 °C to +70 °C	Use: normal pressure	Stand: rubber feet
	Specification:			
	aluminium, i	acrylic glass, rear panel e of polycarbonate, hygr 26 shelves, stackable. F red.	ometer and	
CE	Cat. No.:		V 1877-07	
	Overall dime WxHxDmm	nsions*	310 x 525 x 375 70 back side	
	Excess lengt	h of drying unit		
	Usable interi WxHxDmm	or space	260 x 480 x 330	
	Capacity liters		51	
	Weight kg/approx.		7,3	
	Maximum all	-over load per shelf	10	
	Total all-ove	r load	30	

BESTSELLER







How do you clean the panels correctly?

With a soft cloth and a usual glass cleaner. Do not use solvent containing cleaner with alcohol.

page 9



Shelves

The shelves can be inserted in flexible heights. Even the products in the back of the desiccator are easily reachable due to the telescopic shelves.

Technician, Analysis of retain samples



SICCO Auto-Star-Desiccator Vitrum

Panels:	Material:	Temperature resistance:	Use:	Stand:
clear	borosilicate 3.3	-20 °C to +120 °C	normal pressure	rubber feet
	3.3, rear panel ma stainless steel, hy	with panels made of hea de of aluminium, includi grometer and mounted c e. Electrical power conne	ng four shelves made o Irying unit, usable with	f up to 26



Cat. No.:	V 1823-07	
Overall dimensions* WxHxDmm	310 x 525 x 375	
Excess length of drying unit	70 back side	
Usable interior space WxHxDmm	260 x 480 x 330	
Capacity liters	51	
Weight kg/approx.	13,5	
Maximum all-over load per shelf kg	10	
Total all-over load ^{kg}	30	

Applications:

Hot, predried products (max. 120 °C) can be stored directly after having been taken out of an oven.

The borosilicate glass panels as well as the materials used for the automatic drying unit offer a good chemical resistance against solvents like acetone and ethanol. Please check the chemical resistance before storing any other aggressive products.

SICCO Auto-Big-Star-Desiccator

Panels:	Material:	Temperature resistance:	Use:	Stand:	
clear	PMMA	-20 °C to +70 °C	normal pressure	rubber feet	

Specification:

Aluminium frame with panels made of acrylic glass, including two shelves made of stainless steel, hygrometer and mounted drying unit, usable with up to 8 shelves. Electrical power connection 230 V / 50 Hz is required.



Cat. No.:	V 1894-07
Overall dimensions* WxHxD mm	560 x 560 x 580
Excess length of drying unit	100 back side
Usable interior space WxHxD mm	495 x 500 x 540
Capacity liters	156
Weight kg/approx.	22
Maximum all-over load per shelf kg	30
Total all-over load	80







5100	O Auto-N		UI	
Panels: clear	Material: PMMA	Temperature resistance: -20 °C to +70 °C	Use: normal pressure	Stand: casters
	made of sta	rame with panels made of a inless steel, hygrometer an up to 17 shelves. Electrical	d mounted drying unit, f	our casters,
CE	Cat. No.:		V 1914-01	
	Overall dime WxHxDmm	ensions*	560 x 1150 x 580	
	Excess leng	th of drying unit	100 back side	
	Usable inter WxHxDmm	ior space	495 x 1030 x 540	
	Capacity liters		311	
	Weight kg/approx.		31	
	Maximum al	l-over load per shelf	30	
	Total all-ove	er load	160	

SICCO Auto-Maxi 1-Desiccator





You need more space in your desiccator?

We offer the optimal sobe equipped with further removable shelves.



Drying properties Please read our information on pages 88-95.

SICCO Auto-Maxi 2-Desiccator

Panels	Material	Temperature resistance:	llse-	Stand
clear	PMMA	-20 °C to +70 °C	normal pressure	casters
	two doors, in and mounted	ame with panels made of a cluding four shelves made drying unit, four casters, i t. Electrical power connect	of stainless steel, two h usable with up to 8 shelv	iygrometers /es per
CE	Cat. No.: Overall dime		V 1916-01 560 x 1150 x 580	
	WxHxDmm Excess lengt	h of drying unit	100 back side	
	Usable interi WxHxDmm	or space	495 x 500 x 540 per	compartment
	Capacity liters		156 per compartment	
	Weight kg/approx.		35	
	Maximum all	-over load per shelf	30	
	Total all-over	load	80 per compartment	

SICCO Auto-Desiccator Wall

Panels:	Material:	Temperature resistance:	Use:	Stand:
clear	РММА	-20 °C to +70 °C	normal pressure	casters

Specification:

CE

Aluminium frame with panels made of acrylic glass, six compartments and six doors, including six shelves made of stainless steel, six hygrometers and mounted drying unit, four casters, usable with up to 8 shelves per compartment. Electrical power connection 230 V / 50 Hz is required.

Cat. No.:	V 1995-08
Overall dimensions* W x H x D mm	1080 x 1870 x 580
Excess length of drying unit	100 back side
Usable interior space W x H x D mm	495 x 500 x 540 per compartmen
Capacity liters	156 per compartment
Weight kg, approx	100
Maximum all-over load per shelf	30
Maximum all-over load ^{kg}	80 per compartment
Total all-over load ^{kg}	200
Ground clearance of lowest chamber	240
Automatic drying units	2 per compartment





drying procedure? By increasing the circulation of air. Just put a small

electricity or solar driven ventilator in the inside space

page 100



SICCO Antistatic-Desiccators

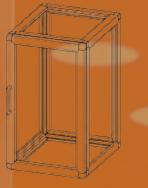
SICCO Antistatic-Desiccators can protect electronic components against humidity and airborne particulates. Electrostatic charges are discharged by a grounding cable and a charge neutral atmosphere is produced inside the desiccator. Antistatic-Desiccators are mainly used for temporary storage of components for electronic products.

Feature Summary

- » Connection for grounding cable
- » Door with magnetic catch and circular rubber seal
- Non-slip rubber feet or four casters (two of the casters with brakes)
- » Easy to read electronic hygrometer

- » Telescopic shelves
- » Reinforced aluminium frame with panels made of antistatic polycarbonate
- » Tray for desiccant
- » Star-Desiccators include Silicagel





SICCO Star-Desiccator Antistatic				
Panels: bluish	Material: PC-ESD	Temperature resistance: -20 °C to +70 °C	Use: normal pressure	Stand: rubber feet
	<mark>Specification:</mark> Aluminium f	rame with static dissipative	panels made of polyca	rbonate,
	including four aluminium shelves, tray, hygrometer and desiccant, usable with up to 26 shelves, stackable. All materials used can discharge electro- static charging by means of a grounding cable which can be connected on the back side (connecting thread M6).			
	Cat. No.:	Cat. No.: V 1910-07		
	Overall dime WxHxD mm	Overall dimensions* 310 x 525 x 375		
	Usable interi WxHxD mm	ior space	260 x 480 x 330	
	Capacity liters	Capacity 51		
	Weight kg/approx.			
	Maximum all	l-over load per shelf	10	
	Total all-ove	r load	30	







Desiccators for wall-mounting

A space-saving alternative to the standard desiccator is the desiccator for wall-mounting. We as manufac-

SICCO Big-Star-Desiccator Antistatic

Panels: bluish	Material: PC-ESD	Temperature resistance: -20 °C to +70 °C	Use: normal pressure	Stand: rubber feet
	including two with up to 17 charging by n	ame with static dissipative shelves made of stainless shelves. All materials use neans of a grounding cable nnecting thread M6).	steel, tray and hygrom d can discharge electro	eter, usable static
	Cat. No.:		V 1925-07	
	Overall dime	nsions*	560 x 560 x 580	
	Usable interi WxHxD mm	or space	495 x 500 x 540	
	Capacity liters		156	
	Weight kg/approx.		18	
	Maximum all	-over load per shelf	30	

30

80



kg

kg

Total all-over load

SICC	SICCO Maxi 1-Desiccator Antistatic				
Panels: bluish	Material: PC-ESD	Temperature resistance: -20 °C to +70 °C	Use: normal pressure	Stand: casters	
	Specification: Aluminium frame with static dissipative panels made of polycarbonate, including four shelves made of stainless steel, tray and hygrometer, four casters with static dissipative tread, usable with up to 34 shelves. All ma- terials used can discharge electrostatic charging by means of a grounding cable which can be connected on the back side (connecting thread M6).				
	Cat. No.: V 1922-07				
	Overall dime WxHxDmm	Overall dimensions* 560 x 1150 x 580			
	Usable interi WxHxDmm	or space	495 x 1030 x 540		
	Capacity liters 311				
	Weight kg/aprox. 30				
	Maximum all	-over load per shelf	30		
	Total all-ove	r load	160		





SICCO Maxi 2-Desiccator Antistatic				
Panels: D luish	Material: PC-ESD	Temperature resistance: -20 °C to +70 °C	Use: normal pressure	Stand: casters
Specification: Aluminium frame with static dissipative panels made of polycarbonate, two compartments and two doors, including four shelves made of stainless steel, two trays and two hygrometers, four casters with static dissipative tread, usable with up to 17 shelves per compartment. All materials used can discharge electrostatic charging by means of a grounding cable which can be connected on the back side (connecting thread M6).				
	Cat. No.:	Cat. No.: V 1923-07		
	Overall dime WxHxD mm	nsions*	560 x 1150 x 580	
	Usable interi WxHxDmm	or space	495 x 500 x 540 pe	r compartment
	Capacity liters		156 per compartment	
	Weight kg/approx. 34 Maximum all-over load per shelf kg 30			





SICCO Mini-Desiccator Antistatic Basic

Panels: black	Material: PC-ESD	Temperature resistance: -35 °C to +70 °C	Use: normal pressure
	materials us	Specification: Black, static dissipative polycarbonate, including desiccant, stackable. All materials used can discharge electrostatic charging by means of a ground- ing cable which can be connected on the back side (bore dia. 4,3 mm).	
	Cat.No.:		V 1843-06
	Overall dime W x H x D mm	nsions*	221 x 182 x 214
	Usable interi W x H x D mm	or space	212 x 162 x 180
	Capacity liters		6,2
	Weight kg,		0,9
	Total all-ove	r load	3
	Surface resisti Ohm	vity	10 ⁵



SICCO Mini-Desiccator Antistatic Premium

Panels:	Material:	Temperature resistance:	Use:
black	PC-ESD	-35 °C to +70 °C	normal pressure

Specification:

Black, static dissipative polycarbonate, including two shelves made of static dissipative polyethylene, hygrometer and desiccant, non-slip rubber feet, stackable. All materials used can discharge electrostatic charging by means of a grounding cable which can be connected on the back side (bore dia. 4,3 mm).

Cat.No.:	V 1943-06
Overall dimensions* WxHxDmm	221 x 182 x 214
Usable interior space WxHxDmm	212 x 162 x 180
Capacity liters	6,2
Weight ^{kg,}	0,9
Maximum all-over load per shelf ^{kg}	2
Total all-over load ^{kg}	3
Surface resistivity Ohm	10 ⁵





Panels:	Material:	Temperature resistance:	Use:	Stand:
bluish	PC-ESD	-20 °C to +70 °C	normal pressure	casters

Aluminium frame with static dissipative panels made of polycarbonate, six compartments and six doors, including six shelves made of stainless steel, six trays and six hygrometers, four casters with static dissipative tread, usable with up to 17 shelves per compartment. All materials used can discharge electrostatic charging by means of a grounding cable which can be connected on the back side (connecting thread M6).

Cat. No.:	V 1997-08
Overall dimensions* W x H x D mm	1080 x 1870 x 580
Usable interior space W x H x D mm	$495 \times 500 \times 540$ per compartment
Capacity liters	156 per compartment
Weight kg, approx	100
Maximum all-over load per shelf	30
Maximum all-over load ^{kg}	80 per compartment
Total all-over load kg	200
Ground clearance of lowest chamber	240





How can you reduce the air exchange when opening the door?

Form an artificial wall by putting large jars in the front part of the desiccator or glue a paper or a film in the gaps.

page 100





SICCO offers custom manufacture.

Every lab is different. By offering an extensive range of established and sophisticated standard solutions we take into account the varied requirements of the respective branches and sectors.

But maybe you are looking for something special? Something that is not included in our standard product range?

In that case we are able to offer an individual custom manufacture. This is easier and faster than you may expect. Discuss your idea with our professionals. They will give advise and support during design. Finally, your idea will become real: We produce as per your requirements and in compliance with the chosen raw materials – already from 1 piece.

We only need a drawing (a sketch is sufficient) and some further information.

» You have a special request?

Give us a call: +49 (0) 93 46-92 86-0.

SICCO Vacuum-Desiccators

SICCO Vacuum-Desiccators are suitable for storing sensitive products in a vacuum. The vacuum inside the desiccator ensures rapid drying of the stored products.

These systems allow storage in an oxygen and carbon dioxide free environment and are, for example, suitable for storage of semiconductor samples.

Feature Summary

- » Clear acrylic panels, interior is visible from all sides
- » Circular silicone seal
- » Non-slip rubber feet
- » Variable height shelves


- » Vacuum gauge (0-760 mm of mercury)
- » Vacuum up to 10⁻⁴ Torr
- » Two needle valves with 0.D. 9.0 mm













SICCO Vacuum 1-Desiccator

Panels:	Material:	Temperature resistance:	Use:	Stand:
clear	PMMA	-20 °C to +70 °C	Vacuum up to 10⁻⁴ Torr	rubber feet
	gasket and f	our latches, vacuum gauge,) mm), door with circular sili two needle valves with hose le with up to three shelves.	

Cat. No.:	V 1880-04
Overall dimensions* W x H x D mm	300 x 340 x 300
Excess length of valves + vacuum gauge	100
Usable interior space W x H x D mm	260 x 260 x 260
Capacity liters	18
Weight ^{kg}	15
Maximum all-over load ^{kg}	9
Total all-over load ^{kg}	30



Vacuum Desiccators

By means of the SICCO Vacuum Desiccators we can evacuate our samples and eliminate water or volatile solvents. Contamination in the subsequent analytical examinations is avoided and the results are correct.

~

Staff Member Research & Development

BESTSELLER



SIC	CO Vacuum	n 2-Desiccator			
Panels: clear	Material: PMMA	Temperature resistance: -20 °C to +70 °C	Use: Vacuum up to 10 ⁻⁴ Torr	Stand: rubber feet	
	gasket and fo	Specification: Massive acrylic glass (wall thickness 20 mm), door with circular silicone gasket and four latches, vacuum gauge, two needle valves with hose connectors, including three shelves, usable with up to 5 shelves.			
	Cat. No.:		V 1880-08		
	Overall dimensions* W x H x D mm		300 x 440 x 300		
	Excess length of valves + vacuum gauge		100		
	Usable interio W x H x D mm	r space	260 x 360 x 260		
	Capacity liters		25		
	Weight kg		18		
	Maximum all-	over load	9		
	Total all-over	load	40		



SICCO Vacuum 3-Desiccator

Panels:	Material:	Temperature resistance:	Use:	Stand:
clear	PMMA	-20 °C to +70 °C	Vacuum up to 10 ^{.4} Torr	rubber feet

Specification:

Massive acrylic glass (wall thickness 25 mm), door with circular silicone gasket and 5 latches, vacuum gauge, two needle valves with hose connectors, including four shelves, usable with up to 7 shelves.

Cat. No.:	V 1880-12
Overall dimensions* W x H x D mm	315 x 550 x 310
Excess length of valves + vacuum gauge	100
Usable interior space W x H x D mm	265 x 460 x 260
Capacity liters	32
Weight ^{kg}	27
Maximum all-over load	9
Total all-over load	50



SICCO Vacuum-Desiccator Toploader

Panels:	Material:	Temperature resistance:	Use:	Stand:
clear	PMMA	-20 °C to +70 °C	Vacuum up to 10 ⁻⁴ Torr	rubber feet

Specification:

Massive acrylic glass (wall thickness 20 mm), Toploader version, hinged lid opening with circular silicone gasket and four latches, vacuum gauge, two needle valves with hose connectors integrated in the hinged lid.

Cat. No.:	V 1882-02
Overall dimensions* WxHxD mm	250 x 250 x 250
Usable interior space W x H x D mm	210 x 210 x 210
Capacity liters	9
Weight ^{kg}	9
Total all-over load	30








The SICCO Glove Boxes allow safe working with sensitive compounds in a controlled environment. The natural rubber gloves provide with the necessary mobility for safe handling. The connectors for gas-filling allow to flush the workspace as well as the transfer chamber with inert gas.

By means of the transfer chamber, the glove boxes can be easily loaded.

Feature Summary

- » Robust and light-weight aluminium constructior
- » Superb all-round visibility, non-glare
- » Non-slip rubber feet
- » Cable lead-ins for electric devices

- » Large front opening
- Connectors for gas-filling and aeration including appropriate tubing
- » Transfer chamber for inserting further productsg





How to work with the SICCO Glove Box with Transfer Chamber

Glove Boxes are used whenever sensitive or hazardous materials have to be processed in an isolated environment.

With the big opening, all necessary equipment such as balances, syringes, or pipettes can be installed prior to start your work. Electrical power supply is assured by the integrated lead-ins for cables on the back side - any standard cables with an outer diameter from 0,1 up to 10 mm can be led in including mounted plugs. Furthermore probes for e. g. monitoring the oxygen content as well as tubes can be installed, if necessary, by using the lead-ins on the back side (see page 98).

Once the door is closed, the inner space can be flushed with nitrogen or inert gas by using the integrated connectors for gas-filling.

Particular attention is paid to ergonomics: The position of the glove ports allows to use the full capacity. The tilted door panel provides a glare-free and good sight on the interior.

Using the transfer chamber, additional products can be easily inserted into the glove box. Upon opening of the inner door, the tray extends into the interior for easy access to inserted products. The transfer chamber can be independently filled with gas.

You are looking for a glove box with different dimensions or need further options? Its modular construction with a frame made of aluminium profiles and acrylic glass panels allows to adapt our glove box to your special requirements.



Panels: Materia	l: Temperature resis	stance: Use:	Stand:
clear PMM/	-20 °C to +70	°C normal pressure	e rubber feet

Aluminium frame with panels made of acrylic glass, base panel made of polyethylene. Front panel with two glove ports and one pair of natural rubber gloves size 9, two lead-ins for cables on the back side (upper left and upper right).

Transfer chamber with two doors, external door with latch to prevent accidental opening, the tray extends into the workspace with opening of the internal door for easy removal of inserted products. Work space and transfer chamber each including two hose connectors for gas-filling and aeration and appropriate tubing (2x 5m tubing for gas-filling made of PE).

Cat. No. :	V 1982-08
Overall dimensions* WxHxD mm	1210 x 700 x 600
Add. space requirement for coupling mm	150
Usable interior space WxHxD mm	850 x 650 x 540
Usable volume litres	290
Weight kg, approx.	20
Maximum all-over load ^{kg}	40
Opening for gloves mm	ø 190
Distance between opening for gloves	390
Hinged lid opening W x H mm	850 x 425
Bore diameter connector for gas-filling	ø 9
Bore diameter in panels mm	ø 16,5
Details transfer chamber:	
Overall dimensions* WxHxD mm	320 x 330 x 260
Usable interior space WxHxD mm	220 x 275 x 320
Usable volume litres, approx.	24
Maximum usable height mm	275 » 1000 ml flask with thread GL 45
Maximum usable width mm	200
Maximum all-over load ^{kg}	3

\$
 Special Request?
+49[0]9346 9286-0

~



Glove Box

The large Swing-up door that is to be opened upwards allows a comfortable experiment set-up. It is space saving, this is what has convinced us.

Lab assistant catalyst research

BESTSELLER





You would like to flush your desiccator with gas in a controlled way? Using the SICCO Gas Dosing Controller, the gas inlet is automatically regulated in dependance of the inside relative humidity.

page 102



SICCO Glove Box Vitrum with Transfer Chamber

Panels:	Material:	Temperature resistance:	Use:	Stand:
clear	borosilicate 3.3	-20 °C to +120 °C	normal pressure	rubber feet

Specification:

Aluminium frame with panels made of borosilicate glass, front panel with two glove ports, right side panel and bottom side base panel made of aluminium, top side of base panel made of stainless steel. Including one pair of natural rubber gloves size 9, two lead-ins for cable on the back side (upper left and upper right).

Transfer chamber with two doors, external door with latch to prevent accidental opening, the tray extends into the workspace with opening of the internal door for easy removal of inserted products. Work space and transfer chamber each including two hose connectors for gas-filling and aeration and appropriate tubing (2x 5m tubing for gas-filling made of PVC and 2x 5m aeration tubing made of PE).

Cat. No. :	V 1986-08
Overall dimensions* WxHxD mm	1210 x 700 x 600
Add. space requirement for coupling mm	150
Usable interior space WxHxD mm	850 x 650 x 540
Usable volume litres	290
Weight kg, approx.	36
Maximum all-over load ^{kg}	40
Opening for gloves	ø 190
Distance between opening for gloves	390
Hinged lid opening W x H mm	850 x 425
Bore diameter connector for gas-filling	ø 9
Bore diameter in panels mm	ø 16,5
Details transfer chamber:	
Overall dimensions* WxHxD mm	320 x 330 x 260
Usable interior space WxHxD mm	220 x 275 x 320
Usable volume litres, approx.	24
Maximum usable height	275 » 1000 ml flask with thread GL 45
Maximum usable width	200
Maximum all-over load ^{kg}	3

The workspace is made of materials with good chemical resistance (aluminium, stainless steel, borosilicate glass) for handling of aggressive



Cable lead-ins

You can use electronic devices inside your desiccator with the specially designed cable lead-ins.

page 10



Applications:

products.

SIC	CO Glove B	lox			
anels: lear	Material: PMMA	Temperature resistance: -20 °C to +70 °C	Use: normal pressure	Stand: rubber feet	
	polyethylene rubber glove and upper rig Work space a for gas-fillin	ame with panels made of a . Front panel with two glov s size 9, two lead-ins for c: jht). and transfer chamber each g and aeration and appropi of PVC and 1x 5 m aeratior	e ports and one pair of a ables on the back side (including two hose con iate tubing (1x 5m tubin	natural upper left nectors	
	Cat. No. : V 1984-08				
	Overall dimensions* WxHxD mm		890 x 700 x 600		
	Add. space re	equirement for coupling	150		
	Usable interi WxHxD mm	or space	850 x 650 x 540		
	Capacity liters		290		
	Weight kg, approx.		14		
	Maximum all	-over load	40		
	Opening for g	loves	ø 190		
	Distance betw	ween opening for gloves	390		
	Hinged lid op W x H mm	ening	850 x 425		
	Bore diamete	r connector for gas-filling	ø 9		
	Bore diamete	r in panels	ø 16,5		





Glove Boxes

SICCO Glove Boxes are equipped with an Aluminium frame and glass-fiber reinforced corner connectors and, thus, specially stable. They are perfectly suitable for our application.

Process Engineer



SICCO Glove Box with Transfer Chamber Antistatic

Panels:	Material:	Temperature resistance:	Use:	Stand:
bluish	PC-ESD	-20 °C to +70 °C	normal pressure	rubber feet

Specification:

Aluminium frame with static dissipative panels made of polycarbonate, base panel made of static dissipative polyethylene. Front panel with two glove ports and one pair of static dissipative EPDM gloves size 9,75, two lead-ins for cables on the back side (upper left and upper right). Transfer chamber with two doors, external door with latch to prevent accidental opening, the tray extends into the workspace with opening of the internal door for easy removal of inserted products. Work space and transfer chamber each including two hose connectors for gas-filling and aeration and appropriate tubing (2x 5m tubing for gasfilling made of PVC and 2x 5 m aeration tubing made of PE). All materials used can discharge electrostatic charging by means of a grounding cable which can be connected on the back side (connecting thread M6).

Cat. No.:	V 1992-08
Overall dimensions* WxHxD mm	1210 x 700 x 600
Add. space requirement for coupling mm	150
Usable interior space WxHxD mm	850 x 650 x 540
Usable volume litres	290
Weight kg, approx.	20
Maximum all-over load	40
Opening for gloves	ø 190
Distance between opening for gloves	390
Hinged lid opening W x H mm	850 x 425
Bore diameter connector for gas-filling	ø 9
Bore diameter in panels mm	ø 16,5
Details transfer chamber:	
Overall dimensions* WxHxD mm	320 x 330 x 260
Usable interior space WxHxD mm	220 x 275 x 320
Usable volume litres, approx.	24
Maximum usable height mm	275 » 1000 ml flask with thread GL 45
Maximum usable width ^{mm}	200
Maximum all-over load ^{kg}	3





clear	РММА	-20 °C to +70 °C	normal pressure	rubber feet
Panels:	Material:	Temperature resistance:	Use:	Stand:

Aluminium frame with panels made of acrylic glass. Base panel, integrated connector for exhaust system and closing lid made of polyethylene. Iris-Ports and cable lead-ins made of polyethylene and silicone. Two lead-ins for cable on the back side (upper left and upper right). Two crosswise slotted silicone discs each in the openings and cable lead-ins. They are staggered mounted so that the overlapping segments at the same time allow easy access to the interior space and close the openings at non-use. The Iris-ports ensure pressure compensation through air streaming when the exhaust system is switched on. Connection to exhaust system through an integrated connector on the top panel. This connector is graded for tubes with inner diameters 100, 120, 160 and 180 mm. When working without exhaust system the opening can be closed with a lid.

Cat. No.:	V 1988-08
Overall dimensions * W x H x D in mm	890 x 700 x 600
Usable interior space W x H x D in mm	850 x 650 x 540
Usable volume Litres	290
Weight kg, approx	16
Maximum all-over load	40
Openings mm	ø 170
Distance between openings	390
Hinged lid opening W x H in mm	850 x 425
Connector for exhaust system Ø in mm, graded	100, 120, 160, 180

Applications:

Direct connection to an existing exhaust system through the integrated connector. Easy access to the interior space through Iris-ports, no complex change of gloves.







SICCO GI	love Box	Trio with	Transfer	Chamber
----------	----------	-----------	----------	---------

Panels:	Material:	Temperature resistance:	Use:	Stand:
clear	PMMA	-20 °C to +70 °C	normal pressure	rubber feet

Aluminium frame with panels made of acrylic glass, base panel made of polyethylene. Front side with three glove ports and two pairs of natural rubber gloves size 9, three cable lead-ins on the back side (upper right, middle, left). Transfer chamber (right) with two doors, external door with latch to prevent accidental opening, the tray extends into the workspace with opening of the internal door for easy removal of inserted products. Work space and transfer chamber including two hose connectors for gas-filling each and appropriate tubing (2x 5 m tubing for gas-filling made of PVC and 2x 5 m aeration tubing made of PE).

Cat. No.:	V 1750-08
Overall dimensions* WxHxD mm	1590 x 690 x 590
Usable interior space WxHxD mm	1240 x 650 x 550
Usable volume litres	440
Weight kg, approx.	28
Maximum all-over load ^{kg}	60
Opening for gloves	ø 190
Distance between opening for gloves	390
Hinged lid opening W x H mm	1240 x 425
Bore diameter connector for gas-filling	ø 9
Bore diameter in panels	ø 74,5
Details transfer chamber:	
Overall dimensions* WxHxDmm	320 x 330 x 260
Usable interior space WxHxD mm	220 x 275 x 320
Usable volume litres, approx.	24
Maximum usable height	275 » 1000 ml flask with thread GL 45
Maximum usable width	200
Maximum all-over load ^{kg}	3



Applications:

Large interior space with big door. Devices for working processes in a row can be installed in one glove box. Flexible assembly of the third glove port due to second pair of gloves in the scope of delivery.

Closing lid for glove port While the glove box is not operated or the gloves have been removed for cleaning, the lids provide a dust-proof

closing of the ports.

page 86, 104



SICCO Glove Box Duo 1 with Transfer Chambers

Panels:	Material:	Temperature resistance:	Use:	Stand:
clear	PMMA	-20 °C to +70 °C	normal pressure	rubber feet

Specification:

Aluminium frame with panels made of acrylic glass, base panel made of polyethylene. Front side with four glove ports and two pairs of natural rubber gloves size 9, three cable lead-ins on the back side (upper right, middle, left). Two transfer chambers (right and left) with two doors each, external doors with latch to prevent accidental opening, the tray extends into the workspace with opening of the internal door for easy removal of inserted products. Work space and transfer chambers including two hose connectors for gas-filling each and appropriate tubing (3x 5 m tubing for gas-filling made of PVC and 3x 5 m aeration tubing made of PE).

Cat. No.:	V 1730-08
Overall dimensions* WxHxD mm	2345 x 690 x 590
Usable interior space WxHxD mm	1680 x 650 x 550
Usable volume litres	600
Weight kg, approx.	40
Maximum all-over load ^{kg}	80
Opening for gloves	ø 190
Distance between opening for gloves	390
Hinged lid opening W x H mm	1680 x 425
Bore diameter connector for gas-filling	ø 9
Bore diameter in panels	ø 74,5
Details transfer chambers:	
Overall dimensions* WxHxD mm	320 x 330 x 260
Usable interior space WxHxD mm	220 x 275 x 320
Usable volume litres, approx.	24
Maximum usable height	275 » 1000 ml flask with thread GL 45
Maximum usable width	200
Maximum all-over load ^{kg}	3

Applications:

Large interior space with big door. Devices for working processes in a row for two workstations can be installed in one glove box. The glove port positions allow an easy pass-through of working materials from one transfer chamber to the other.







How do you clean the panels correctly?

With a soft cloth and a usual glass cleaner. Do not use solvent containing cleaner with alcohol.

page 97

Drying properties Please read our information on pages 88-95.

SICCO Glove	e Box Duo 2	with Transfer	Chamber
-------------	-------------	---------------	---------

Panels:	Material:	Temperature resistance:	Use:	Stand:
clear	PMMA	-20 °C to +70 °C	normal pressure	rubber feet

Aluminium frame with panels made of acrylic glass, base panel made of polyethylene. Front and back side with one door each, two pairs of opposite glove ports each with one pair of natural rubber gloves size 9, two cable lead-ins (left bottom side). Transfer chamber (right) with two doors, external door with latch to prevent accidental opening, the tray extends into the workspace with opening of the internal door for easy removal of inserted products. The tray is only operable from one workstation side (front right-hand). Work space and transfer chamber including two hose connectors for gas-filling each and appropriate tubing (2x 5 m tubing for gas-filling made of PVC and 2x 5 m aeration tubing made of PE).

Cat. No.:	V 1710-08
Overall dimensions* WxHxD mm	1200 x 710 x 890
Usable interior space WxHxD mm	850 x 665 x 845
Usable volume litres	475
Weight kg. approx.	30
Maximum all-over load ^{kg}	60
Opening for gloves mm	ø 190
Distance between opening for gloves	390
Hinged lid opening W x H mm	850 x 425
Bore diameter connector for gas-filling	ø 9
Bore diameter in panels mm	ø 74,5
Details transfer chamber:	
Overall dimensions* WxHxD mm	320 x 330 x 260
Usable interior space WxHxDmm	220 x 275 x 320
Usable volume litres, approx.	24
Maximum usable height	275 » 1000 ml flask with thread GL 45
Maximum usable width	200
Maximum all-over load ^{kg}	3

Applications:

Large interior space with two big doors. Two opposite workstations allow operation from two sides at the same time. Working with bulky or heavy goods is easier through a second pair of hands.





tubing for a nearly gas-tigh closure. The pass opens automatically for pressure compensation.

page 84, 101



SIC	SICCO Glove Box Duo 1 with Transfer Chambers Antistatic					
Panels:	Material:	Temperature resistance:	Use:	Stand:		


Pallets:	Marenar:	remperature resistance:	USE:	2(9)0:
bluish	PC-ESD	-20 °C to +70 °C	normal pressure	rubber feet

Aluminium frame with static dissipative panels made of polycarbonate, base panel made of static dissipative polyethylene. Front side with four glove ports and two pairs of static dissipative EPDM gloves size 9,75, three cable lead-ins on the back side (upper right, middle, left). Two transfer chambers (right and left) with two doors each, external doors with latch to prevent accidental opening, the tray extends into the workspace with opening of the internal door for easy removal of inserted products. Work space and transfer chambers including two hose connectors for gas-filling each and appropriate tubing (3x 5 m tubing for gas-filling made of PVC and 3x 5 m aeration tubing made of PE). All materials used can discharge electrostatic charging by means of a grounding cable which can be connected on the back side (connecting thread M6)

Cat. No.:	V 1735-08
Overall dimensions* WxHxD mm	2345 x 690 x 590
Usable interior space WxHxD mm	1680 x 650 x 550
Usable volume litres	600
Weight kg, approx.	44
Maximum all-over load ^{kg}	80
Opening for gloves mm	ø 190
Distance between opening for gloves	390
Hinged lid opening W x H mm	1680 x 425
Bore diameter connector for gas-filling	ø 9
Bore diameter in panels mm	ø 74,5
Details transfer chambers:	
Overall dimensions* WxHxD mm	320 x 330 x 260
Usable interior space WxHxD mm	220 x 275 x 320
Usable volume litres, approx.	24
Maximum usable height mm	275 » 1000 ml flask with thread GL 45
Maximum usable width	200
Maximum all-over load ^{kg}	3

Applications:

Large interior space with big door. Devices for working processes in a row for two workstations can be installed in one glove box. The glove port positions allow an easy pass-through of working materials from one transfer chamber to the other.







Closing lid for glove port

While the glove box is not operated or the gloves have been removed for cleaning, the lids provide a dust-proof closing of the ports.

age 86, 104

Drying properties Please read our information on pages 88-95.

SICCO Glove Box Duo 2		
with Transfer Chamber Antistatic		

Panels:	Material:	Temperature resistance:	Use:	Stand:
bluish	PC-ESD	-20 °C to +70 °C	normal pressure	rubber feet

Aluminium frame with static dissipative panels made of polycarbonate, base panel made of static dissipative polyethylene. Front and back side with one door each, two pairs of opposite glove ports each with one pair of static dissipative EPDM gloves size 9,75, two cable lead-ins (left bottom side). Transfer chamber (right) with two doors, external door with latch to prevent accidental opening, the tray extends into the workspace with opening of the internal door for easy removal of inserted products. The tray is only operable from one workstation side (front right-hand). Work space and transfer chamber including two hose connectors for gas-filling each and appropriate tubing (2x 5 m tubing for gas-filling made of PVC and 2x 5 m aeration tubing made of PE). All materials used can discharge electrostatic charging by means of a grounding cable which can be connected on the back side (connecting thread M6).

Cat. No.:	V 1715-08
Overall dimensions* WxHxDmm	1200 x 710 x 890
Usable interior space WxHxDmm	850 x 665 x 845
Usable volume litres	475
Weight kg, approx.	32
Maximum all-over load	60
Opening for gloves	ø 190
Distance between opening for gloves	390
Hinged lid opening W x H mm	850 x 425
Bore diameter connector for gas-filling	ø 9
Bore diameter in panels mm	ø 74,5
Details transfer chamber:	
Overall dimensions* WxHxDmm	320 x 330 x 260
Usable interior space WxHxDmm	220 x 275 x 320
Usable volume litres, approx.	24
Maximum usable height mm	275 » 1000 ml flask with thread GL 45
Maximum usable width	200
Maximum all-over load ^{kg}	3

Applications:

Large interior space with two big doors. Two opposite workstations allow operation from two sides at the same time. Working with bulky or heavy goods is easier through a second pair of hands.





SICCO Gas Dosing Controller

Specification

Controls the inlet of gas into the SICCO Glove Box to reduce gas consumption. The set consists of a gas dosing controller, a sensor cable, a tubing for connecting the flow meter with the measuring instrument and a power cable. Electrical power connection 230 V / 50 Hz as well as two free cable lead-ins, one for gas supply and one for the sensor, are required.

Œ

Setting Range Humidity: 0 - 50 % rH Setting Range Temperature: from -20 °C up to +60 °C Display Range: 0.1 - 99 % rH, -30 °C up to +70 °C Accuracy of Sensor: +/- 3 % rH, +/- 0.5 °C Resolution: 0.1 % rH, 0.1 °C Gas Flow Meter: 2 - 10 Litres/min Length of sensor cable: 1.2 m Weight: 1800 g	Artikel-Nr.:	V 1775-02					
Display Range: 0,1 - 99 % rH, -30 °C up to +70 °C Accuracy of Sensor: +/- 3 % rH, +/- 0,5 °C Resolution: 0,1 % rH, 0,1 °C Gas Flow Meter: 2 - 10 Litres/min Length of sensor cable: 1,2 m	Setting Range Humidity:	0 – 50 % rH			0 – 50 % rH		
Accuracy of Sensor: +/- 3 % rH, +/- 0,5 °C Resolution: 0,1 % rH, 0,1 °C Gas Flow Meter: 2 - 10 Litres/min Length of sensor cable: 1,2 m	Setting Range Temperature:	from -20 °C up to +60 °C					
Resolution: 0,1 % rH, 0,1 °C Gas Flow Meter: 2 - 10 Litres/min Length of sensor cable: 1,2 m	Display Range:	0,1 – 99 % rH, -30 °C up to +70 °C					
Gas Flow Meter: 2 – 10 Litres/min Length of sensor cable: 1,2 m	Accuracy of Sensor:	+/- 3 % rH, +/- 0,5 °C					
Length of sensor cable: 1,2 m	Resolution:	0,1 % rH, 0,1 °C					
1,2 III	Gas Flow Meter:	2 – 10 Litres/min					
Weight: 1800 g	Length of sensor cable:	1,2 m					
	Weight:	1800 g					

Applications:

The control of gas supply is determined by the relative humidity inside the glove box, the relative humidity is monitored by a sensor which has to be led into the glove box by using a cable lead-in. When the required residual humidity is reached, the gas supply will be stopped. In case of a deviation larger than 1 % from the adjusted value, the pass opens and gas is led into the glove box again.



How it works:

To achieve a constant humidity inside the work space of your glove box, it is recommended to use the SICCO Gas Dosing Controller, which is installed between the gas tap and the glove box. For operation, two free cable lead-ins are required. One for inserting the sensor and the other one for connecting the tube of the Gas Dosing Controller with the work space of the glove box. Simply adjust the required relative humidity directly on the Gas Dosing Controller, the gas supply is open. When the adjusted value is reached, the supply on the Gas Dosing Controller closes. The sensor inside the work space constantly monitors humidity. Once humidity deviates for more than 1 % of the adjusted value, the gas supply automatically opens again after 3 minutes. Thus, humidity is kept on the same level. The time lag of 3 minutes prevents an unnecessary inlet of gas, for example, if the door of the glove box is only opened for a short period of time. For a deviation larger than 5 % an alarm signal sounds. Such a deviation might occur, for example, if the door is permanently opened or if the gas bottle is empty.

By means of the automatic switch-on and switch-off function you can save up to 60 % of gas.



Gas Dosing Controller

Using the SICCO Gas Dosing Controller, the gas inlet is automatically regulated in dependance of the inside relative humidity.

page 102

Drying properties Please read our information on pages 88-95.

SICCO Mini Glove Box

Panels:	Material:	Temperature resistance:	Use:	Stand:
clear	PMMA	-20 °C to +70 °C	normal pressure	rubber feet
	Specification:			

Panels and base panel made of acrylic glass, glove ports sideways with Iris ports (one on the right-hand side, one on the left-hand side).

Cat. No.:	V 1705-08
Overall dimensions * W x H x D mm	300 x 400 x 400
Usable interior space W x H x D mm	290 x 390 x 390
Usable volume litres	34
Weight kg, approx.	5,7
Maximum all-over load	10
Opening for gloves	ø 190

Applications:

For easy handling of small quantities in a closed working space. Easily transportable due to their light weight. Iris Ports can be easily exchanged by simple gloves for ports with \emptyset 190 mm for tight sealing.





*Overall dimensions are indicated as follows: width including hinge, height starting from base, depth without handle

SICCO Rack for Glove Box

Material: Aluminium

Use: seated work position rubber feet

Specification:

Stand:

Frame, side walls and rear wall made of Aluminium, including four connectors. The rack is adapted for seated work positions, so that all areas of the glove box can be reached when seated. The table area conforms to the base of the SICCO Glove Box. Additional storage shelf under the Glove Box. The rack is delivered ready assembled, only the Glove Box has to be fixed on the rack with the four connectors to prevent a slipping of the unit.

Cat. No.:	V 1963-02
Overall dimensions WxHxT in mm	890 x 720 x 600
Weight kg, ca.	17
Total all-over load kg	100

Application:

For installation of an ergonomic glove box workplace.

SICCO Rack for Glove Box

Aluminium	rubber feet	standing work position
Material:	Stand:	Use:

Specification:

Frame, side walls and rear wall made of Aluminium, including four connectors. The height is adapted for standing work positions, the table area conforms to the base of the SICCO Glove Box. Additional storage shelf under the Glove Box. The rack is delivered ready assembled, only the Glove Box has to be fixed on the rack with the four connectors to prevent a slipping of the unit.

Cat. No.:	V 1962-02
Overall dimensions W x H xT in mm	890 x 1090 x 600
Weight kg, ca.	24
Total all-over load	100

Application:

For installation of workplaces with standing work position.











SICCO Extractor Hoods

76

Material:Temperature resistance:PC/PP-20 °C to +70 °C

Specification:

Panels: **clear**

Aluminium frame with panels made of polycarbonate, top panel with integrated connector for exhaust system made of polypropylene.

Cat.No.:	V 1960-02
Overall dimensions W x H x D mm	900 x 900 x 600
Usable interior space W x H x D mm	860 x 880 x 560
Opening W x H mm	545 x 600
Connector Ø	DN 160
Weight	20
kg. approx.	20
kg. approx.	20
kg. approx. Cat.No.:	V 1960-04
· ···	
Cat.No.: Overall dimensions	V 1960-04
Cat.No.: Overall dimensions W x H x D mm Usable interior space	V 1960-04 1200 x 900 x 600
Cat.No.: Overall dimensions W x H x D mm Usable interior space W x H x D mm Opening	V 1960-04 1200 x 900 x 600 1160 x 880 x 560

Special Request? +49(0)9346 9286-0







*Overall dimensions are indicated as follows: width including hinge, height starting from base, depth without handle

SICCO Accessories

On the following pages you can find practical accessories which will help you to adapt your SICCO Desiccators and Glove Boxes to your application.

Increase space for your humidity sensitive products by using additional shelves or drawers.

Monitor the exact conditions inside the desiccators with a hygrometer or a humidity-temperature probe with USB-interface.

Hoses, trays, desiccant? Just take a look at the following pages!

Of course you will receive all this in the usual SICCO high quality.

Shelves and Trays

suitable for: Star-, Super-Star-, Protect-Star-, Black-Star, Thermo-Star-, Auto-Star-Desiccators

Product description Dimensions: width x height x depth	Material / Special features	Weight	Cat.No:	
<mark>Shelf</mark> 258 x 4 x 320 mm; including 2 rails	PC, transparent rails made of polyamide	approx. 420 g including rails	V 1860-68	11
Shelf 258 x 2 x 320 mm; with 12 bores Ø 10 mm including 2 rails	stainless steel, rails made of polyamide	approx. 1.305 g including rails	V 1860-52	11
Collecting tray 235 x 80 x 320 mm max. collecting capacity 1,5 liter including 2 rails	welded stainless steel; max. all-over load: 12 kg; Collecting tray function: 20 mm height rails made of polyamide	approx. 1.200 g including rails	V 1952-16	

suitable for: Tower-Star-Desiccators

Shelf 258 x 4 x 320 mm; including 2 rails	PC, transparent rails made of aluminium	approx. 420 g including rails	V 1860-67	11
Shelf 258 x 2 x 320 mm; with 12 bores Ø 10 mm including 2 rails	stainless steel, usable up to 150 °C rails made of aluminium	approx. 1.305 g including rails	V 1860-51	1
Collecting tray 235 x 80 x 320 mm max. collecting capacity 1,5 liter including 2 rails made of aluminium	welded stainless steel; max. all-over load: 12 kg; Collecting tray function: 20 mm height	approx. 1.200 g including rails	V 1952-08	

suitable for: Antistatic-Star-Desiccators				
<mark>Shelf</mark> 258 x 2 x 320 mm; including 2 rails	Aluminium	approx. 490 g including rails	V 1860-55	

suitable for: Star-Desiccators Double				
Shelf 565 x 0,5 x 320 mm; with 32 bores Ø 10 mm including 2 rails	stainless steel, rails made of polyamide	approx. 1350 g including rails	V 1860-61	

Shelves and Trays

including 2 rails

suitable for: Horizontal-Star-Desiccators Product description Material / Special features Weight Cat.No.: Dimensions: Width x height x depth Shelf approx. 735 g including rails PMMA, transparent V 1860-73 474 x 4 x 320 mm; rails made of polyamide including 2 rails Shelf V 1860-57 approx. 1650 g 474 x 4 x 320 mm; Aluminium including rails

suitable for: Vitrum-Star, Auto-Vitrum-Star-Desiccators				
Shelf 258 x 2 x 320 mm; with 12 bores Ø 10 mm including 2 rails	stainless steel, usable up to 150 °C rails made of aluminium	approx. 1.305 g including rails	V 1860-51	1
Collecting tray 235 x 80 x 320 mm max. collecting capacity 1,5 liter including 2 rails made of Aluminium	welded stainless steel; max. all-over load: 12 kg; Collecting tray function: 20 mm height	approx. 1.200 g including rails	V 1952-08	

suitable for: Mini-Desiccators				
<mark>Shelf</mark> 211 x 2,0 x 178 mm	PMMA, transparent	approx. 90 g	V 1860-75	
<mark>Shelf</mark> 211 x 4,0 x 178 mm	PE static dissipative	approx. 149 g	V 1860-77	

suitable for: Vacuum-Desiccators					
<mark>Shelf</mark> 258 x 5,0 x 250 mm	PMMA, transparent	approx. 380 g	V 1860-30	the second	
suitable for: Maxi-1 Desiccator Horizontal					
<mark>Shelf</mark> 1023 x 0,8 x 515 mm; including 2 rails	stainless steel, polyamide	approx. 3960 g	V 1860-05	an in	

Shelves and Trays

suitable for: all Desiccators Big-Star, Maxi and Desiccator Wall

Product description Dimensions: Width x height x depth	Material / Special features	Weight	Cat.No.:	
<mark>Shelf</mark> 495 x 0,8 x 515 mm with 36 bores Ø 20 mm including 2 rails made of aluminium	stainless steel, usable up to 150 °C	approx. 1.800 g including rails	V 1860-02	
Collecting tray 472 x 120 x 515 mm including 2 rails made of aluminium max. collecting capacity 3,5 liter	welded stainless steel; max. all-over load: 30 kg; Collecting tray function: 15 mm height	approx. 3.300 g including rails	V 1951-08	
Collecting tray 472 x 180 x 515 mm including 2 rails made of aluminium max. collecting capacity 4,5 liter	welded stainless steel; max. all-over load: 30 kg; Collecting tray function: 20 mm height	approx. 4.100 g including rails	V 1951-16	

suitable for: Big-Star-Desiccators incl. Protect and Black, Auto-Big-Star-Desiccator, Super-Big-Star-Desiccator, Maxi-1/-2-Desiccator incl. Protect and Black, Auto-Maxi-Desiccators, Super-Maxi-Desiccators, Desiccator Wall, Auto-Desiccator Wall

Shelf 495 x 0,8 x 515 mm with 36 bores Ø 20 mm including 2 rails	stainless steel, rails made of polyamide	approx. 1.800 g including rails	V 1860-03	100 000
Accessories for drying suitable for: Mini-Desiccators				
<mark>Silicagel</mark> with colour indicator from orange to dark brown and black, regenerative (does not contain cobalt-II-chloride) height x diametre 45 x 41 mm	Grain size 2,0–5,0 mm, loss after drying < = 4 %	23 g	V 1903-04	
Desiccant Cartridge Aluminium cartridge with encapsulated Silicagel, saturation is displayed on the top side by colour indicator from blue to pink.	width x height x depth 102 x 12 x 53 mm	40 g	V 1901-04	

Accessories for drying

suitable for: all Star-, Big-Star-, Maxi-Desiccators

Product description Dimensions: Width x height x depth	Material / Special features	Weight	Cat.No.:	
Silicagel with colour indicator from orange to dark brown and black, (does not contain cobalt-II-chloride), can be regenerated	Grain size 2,0-5,0 mm, loss after drying < = 4 %	360 g 720 g	V 1895-04 V 1895-08	
Silicagel with colour indicator from orange to dark brown and black, (does not contain cobalt-II-chloride), can be regenerated	Grain size 2,0–5,0 mm, loss after drying < = 4 %	8000 g	V 1895-12	0
Desiccant Cylinder Aluminium cylinder with encapsulated Silicagel, saturation is displayed on the top side by colour indicator from blue to pink.	height x diameter 136 x 108 mm	750 g	V 1902-04	1

suitable for: all Desiccators for gas-filling				
PVC hose for introduction of gas including two quick couplings made of POM and non-return valve.	PVC Fibre hose I.D. 9 mm x O.D. 15 mm	5 m length	V 1864-01	

suitable for: all Desiccators				
<mark>Tray for Silicagel</mark> 247 x 30 x 297 mm for 1000 g Silicagel	PBTP	365 g	V 1861-07	

Hygrometer

suitable for: Mini-Desiccators

Product description Dimensions: Width x height x depth	Material / Special features	Weight	Cat.No.:	
Electronic Thermo-Hygrometer with max-min function; 52 x 39 x 15 mm; including LR 44 button cell, fastener and fastening screws	Measuring ranges: Temperature:-10 to +60 °C Humidity: 10–99 % r.h Max. measuring error: ± 1 °C at -10 to +50 °C ± 5 % r.h. at 25–75 % r.h. and 0–50 °C	30 g	V 1863-05	19 19 19 19 19 19 19 19 19 19 19 19 19 1

suitable for: Star-, Big-Star-, Maxi-Desiccators				
Electronic Thermo-Hygrometer with max-min function; 52 x 39 x 15 mm; including LR 44 button cell, fastener and fastening screws	Measuring ranges: Temperature: -10 to +60 °C Humidity: 10–99 % r.h Max. measuring error: ± 1 °C at -10 to +50 °C ± 5 % r.h. at 25–75 % r.h. and 0–50 °C	30 g	V 1863-07	
Electronic Thermo-Hygrometer with max-min function; large display 110 x 95 x 20 mm; including battery 1,5 V AAA, fastening material	Measuring ranges: Temperature: -10 to +60 °C Humidity: 10–99 % r.h. Max. measuring error: ± 1 °C at -10 to +50 °C ± 5 % r.h. at 25–75 % r.h. and 0–50 °C	171 g	V 1866-07	
Electronic Thermo-Hygrometer with max-min function; 120 x 89 x 40 mm; including battery, calibration report resolution 0,1% rF / 0,1 °C, measuring cycle 18 seconds	Measuring ranges: Temperature: -10 to +70 °C, ± 0,5 °C Humidity: +2 to 98 % rh, ± 2 % Dew point: -40 to +70 °C td Durability: 8736 h	168 g	V 1859-08	HER

suitable for: all Desiccators				
<mark>Mini-Hygrometer</mark> 68 x 45 x 25 mm; Digital LED display, including two batteries 1,5 V AAA	Measuring ranges: Temperature: 0 to +50 °C Humidity: 1 - 99% rh Max. measuring error: ± 1°C at 25°C ± 3% rh at 1% - 80% Resolution: 1% rF / 1 °C Sensor drift: 1% rh and 0,2 °C in 4 years	65 g	V 1829-08	ES NRM 25 V

Humidity-Temperature Probe with USB-Interface

suitable for: all Desiccators				
Product description Dimensions: Width x height x depth	Material / Special features	Weight	Cat.No.:	

Combined temperature and humidity probe which can be directly driven by PC by means of USB interface in handle, wide measuring range, high resolution, very good linearity and durability, calculation and indication of dew point, absolute humidity vapor pressure, saturated vapor pressure and enthalpy, tabulated measured values, data are recorded on hard disk, humidity is measured with a long-term stable, capacitive polymer sensor, for monitoring store rooms in food production industry, quality control or HVAC technology, humidity measuring systems for custom projects, microcontroller applications, for Windows or Linux.

Combined temperature and humidity probe including carry case and Windows-software for measured value display and data recording as well as USB plug type A, 1.1 or 2.0 compatible	Dim. of stainless steel tube Ø 12 x 125 mm and sintering filter, Measuring range: 0–100% rh, ± 2 % and -40 to 80 °C, ± 0,5 K Humidity: 0,01% rh Temperature: 0,01 K	100 g	V 1868-08	6
--	--	-------	-----------	---

USB-Datalogger

suitable for: all Desiccators

Battery-driven data logger with integrated temperature and humidity sensor. The measured data are recorded automatically in adjustable sampling rates of 1 minute to 24 hours. The device can save max. 40.020 values (20.010 humidity values and 20.010 temperature values). The stored data can be immediately read on the LC display. It is connected to a computer as a USB stick and read out there. A graphic report in PDF format is automatically generated.

USB-Datalogger Scope of delivery: Datalogger with protecting cap, 3V button cell (CR2450), Software CD, Installation manual Dimensions: approx. 40 x 90 x 20 mm Measuring interval: from 1 minute to 24 hours Battery life time: approx. 1 year at sampling rate 1 time per minute Connection type: USB 2.0	Temperature measuring range: -30 to +60 °C Temperature accuracy: +/-0,5 °C / > 0 to 60 °C, +/-1 °C / -30 to 0 °C Humidity measuring range: 0-100 % rh Humidity accuracy: +/- 5% (0-20 %, 80-100 %) +/-3,5% (>20-40 %, 60-80 %) +/- 3 % (>40 - <60 %) Resolution: 0,1 °C / 0,1 % rh	20 g	V 1869-08	
--	---	------	-----------	--

S

Accessories for Maintenance and Wall Fastening

suitable for: Star-Desiccators	

Product description Dimensions: Width x Height x Depth	Material / Special features	Weight	Cat.No.:				
Maintenance Kit for Star Desiccators Easy exchange of sealing and magnetic tape to ensure the airtight closure of the desiccator.	consisting of a rubber sealing tape, a magnetic tape and rubber feet	125 g	V 1778-02	0.			
Connectors for Desiccators [except of Thermo-Star] [20 x 60 x 10 mm] Consisting of four pairs of braces, each pair with one screw and nut, one hexagon wrench, operating instruction	Aluminium	approx. 100 g	V 1953-07	A States			
Wall Fastening Kit for Star Desiccators (except of Auto- and Thermo-Star) (20 x 60 x 10 mm) Consisting of one pair of wall-rails, one pair of fastening rails, six cylinder screws and one hexagon wrench. Screws for fixation of the rails on your wall are not included. More information on page 95.	Aluminium	approx. 650 g	V 1777-05				

suitable for: Big-Star-, Maxi-Desiccators

Maintenance Kit for Big-Star-/Maxi-Desiccators Easy exchange of sealing and magnetic tape to ensure the airtight closure of the desiccator.	consisting of a rubber sealing tape, a magnetic tape and rubber feet	225 g	V 1779-02	0.
Connectors for Desiccators (20 x 60 x 10 mm) Consisting of four pairs of braces, each pair with one screw and nut, four silicone o-rings, one hexagon wrench, operating instruction. More information on page 95.	Aluminium Rubber feet and casters have to be disassembled from the upper desiccator. The provi- ded silicone o-rings avoid a slipping of the desiccators.	approx. 110 g	V 1954-07	CONTRACTOR OF

Accessories for Glove Boxes

suitable for: Glove Boxes

Product description Dimensions: Width x Height x Depth	Material / Special features	Weight	Cat.No.:			
Protective tray 828 x 26 x 528 mm	stainless steel, welded, additional protection for the base panel of the glove box; collecting tray function: approx. 20mm height / 10 liters	3500 g	V 1971-07			
Gloves natural rubber, mutually wearable, suitable for holes of Ø 190 mm; perforation- and abrasion-proof, high flexibili- ty, low voltage value, low electrostatic charging; Length 750 mm	Size 7 Size 8 Size 9		V 1972-07 V 1972-08 V 1972-09			
Gloves EPDM conductive black, mutually wearable, suitable for holes of Ø 190 mm, perforation- and abrasion-proof, high flexibility, low voltage value; electroconductive 10 ⁵ ohm, Length 800 mm	Size 9,75		V 1974-09	P		

Gas-saving valve

for direct assembly to the cable lead-in of a SICCO Glove Box. With hose connector for aeration tubing with inner Ø 45 mm. The pass to the aeration tubing is closed nearly gas-tightly through a plastic ball and opens automatically for pressure compensation in case of overpressure or vacuum inside the glove box. This way, no ambient air can enter the glove box through the aeration tubing and thus, gas consumption is reduced during working and scavenging process inside the glove box. Take care of the correct mounting position, additional required space: approx. 130 mm. Including one hexagonal wrench and four fixing screws. More information on functionality and assembly on page 100.

75 x 120 x 130 mm	polypropylene	155 g	V 1787-07	
-------------------	---------------	-------	-----------	--

Iris-Ports

with o-ring sealing (silicone) and two slotted discs (silicone). The overlapping segments of the crosswise slotted silicone discs allow at the same time easy access to the interior space and close the port openings when the glove box is not in use. The Iris-Ports can easily be mounted on all SICCO Glove Boxes instead of the standard gloves. Scope of delivery: 1 pair. More information on page 101.

Ø 215 mm x H 40 mm Scope of delivery: 1 pair	polyethylene, silicone	385 g	V 1976-07	0
				V

suitable for: Glove Boxes				
Product description Dimensions: Width x Height x Depth	Material / Special features	Weight	Cat.No.:	
Closing lid with cord seal. Protection against contamination (such as dus your SICCO Glove Box. The sealing included in the scope of de gastight. Included in the scope of delivery: 1 closing lid and	elivery provides safe grip of the clo	osing lid on the glove		
Ø 215 mm x H 30 mm	polyethylene, silicone	195 g	V 1790-07	0
Cable lead-in with sleeve nut, components made of PP natural; slotted plug for tight fastening. Including hexagon wrench and fastening s nard-walled tubing from OD 0,1 to max. 10mm. Installation in Bore Ø 74,5mm.	crews. For lead-in cables or			
Inner Height x Outer Height x Diameter 36 x 4 x 86 mm	polypropylene, silicone	185 g	V 1782-07	0
Cable lead-in antistatic with sleeve nut, components made of PE black conductive; slo wrench and fastening screws. For lead-in cables or hard-wall hickness 2-4 mm, Bore Ø 74,5 mm.				
nside height x Outside height x Jiameter 16 x 4 x 86 mm	polyethylene-ESD, silicone	185 g	V 1783-07	Ø
Cable lead-in Iris-Port Cable lead-in Iris-Port, components made of PP natural, two c lead-in of cables and tubes up to an OD 40 mm. Installation ir	crosswise slotted, staggered moun n panels with thickness 2-4 mm, B	ted discs of silicone. ore Ø 74,5 mm.	For direct	
Inside height x Outside height x Diameter 27 x 4 x 86 mm	polypropylene, silicone	110 g	V 1789-07	0
Connecting kit for gas-filling consisting of two discs with hose connectors of PP natural, 5 including hexagon wrench and fastening screws.	m PVC tubing for gas-filling ID 9 r	mm and 5 m PE aerati	on tubing ID 45 mm,	
PVC tubing for gas-filling Inner Diameter 9 mm PE aeration tubing Inner Diameter 45 mm	polypropylene	1985 g	V 1785-07	

SICCO Technical Information



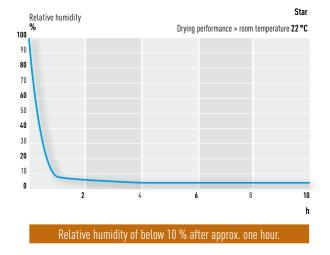
On the following pages you will find helpful information on our SICCO Desiccators and Glove Boxes.

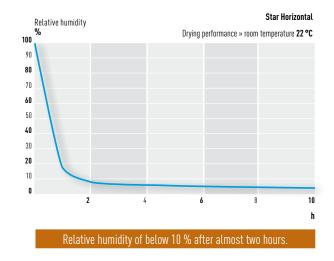
Performance at a glance.

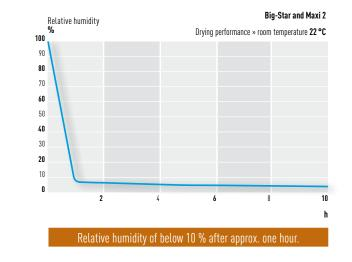
DRYING PERFORMANCE Desiccators for drying/storage

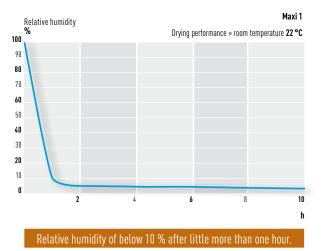
Test procedure:

A relative humidity of approx. 100 % is simulated in a desiccator. In the bottom of the desiccator there is a tray with 500 g of Silicagel. The door is closed and is airtight. The curves show relative humidity versus time.







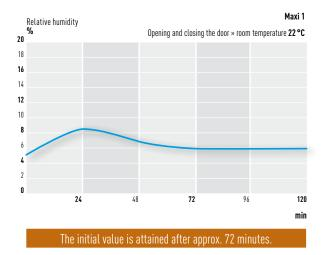


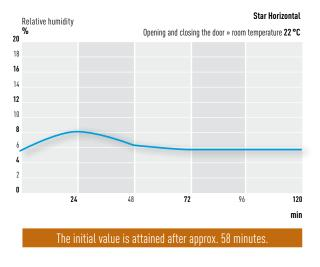
OPENING AND CLOSING THE DOOR

Test procedure:

A desiccator with three shelves is loaded with approx. 30 beakers. A relative humidity of max. 7% is maintained inside the desiccator. On one shelf and at the bottom of the desiccator there is one tray (350 x 240 mm) with 500 g of silica gel. Then the airtight door is opened for 10 seconds and then closed. The curves show the development of humidity.









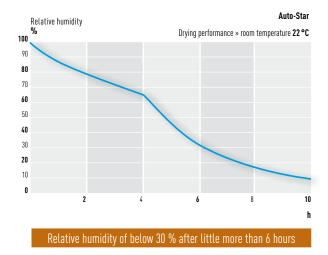
DRYING PERFORMANCE Automatic-Desiccators

Test procedure:

After a pre drying period of 10 minutes, a humidity of 100 % is simulated in an Automatic-Desiccator. The desiccator is switched on, the door remains closed tightly until the end of the test. The curves show relative humidity versus time.

Results:

After only 10 hours, the relative humidity inside the desiccator is down to 10 % due to automatic drying. Frequent controls are not necessary. The storage space is bigger since it is not necessary to use silica gel and process errors are avoided.



OPENING AND CLOSING THE DOOR

Test procedure:

An Automatic-Desiccator with three shelves is loaded with six bottles of 1.5 litres capacity on the two lower shelves. In addition, there are 12 beakers on the upper shelf. A relative humidity of 13% is produced in the desiccator. The airtight door is opened for 10 seconds and closed. The curves show the relative humidity versus time.

Results:

The humidity falls to the initial value of 13 % after a short period of time. Application errors that may occur with silica gel are avoided.

INTERRUPTION OF POWER SUPPLY

Test procedure:

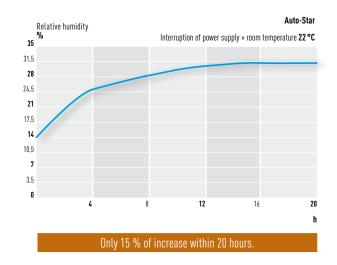
An Automatic-Desiccator with three shelves is loaded with six bottles of 1.5 litres capacity on the two lower shelves. In addition, there are 12 beakers on the upper shelf. A relative humidity of 13 % is produced in the desiccator. Then the desiccator is switched off at a room temperature of 22 °C. The curves show relative humidity versus time.

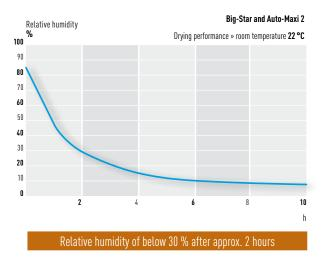
Results:

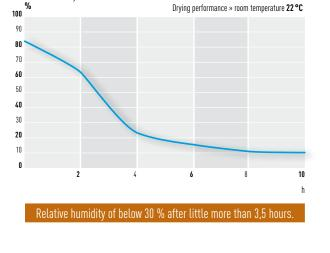
A significant increase of humidity is only noticeable after several hours. This means that the contents of the desiccator remain safe even if the power supply is interrupted.



The initial value is attained after approx. 40 minutes.

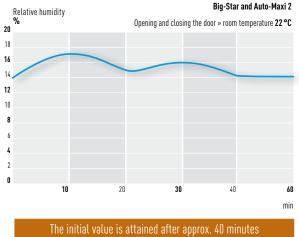


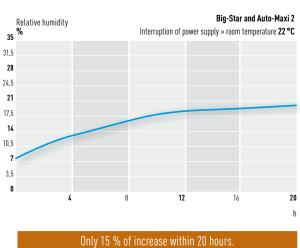




Relative humidity

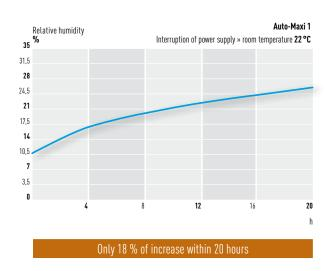
Auto-Maxi 1











Performance at a glance.

DRYING PERFORMANCE Desiccators for gas-filling

Test procedure:

A relative humidity of 100 % is simulated in a desiccator for gas-filling. A SICCO Gas Dosing Controller is connected during the lead in of nitrogen in order to control the gas supply and monitor the relative humidity. The attainable required humidity is adjusted to 10 %, the flow rate to 8 Liters / minute and the pressure reducer on the nitrogen bottle to 0,5 bar. The door remains closed tightly until the end of the test. The curves show the relative humidity versus time.

Results:

The moist air inside the desiccator is displaced by nitrogen with low humidity and thus the required relative humidity is reached in a very short period of time.

OPENING AND CLOSING THE DOOR

Test procedure:

Due to the constant gassing with nitrogen the relative humidity inside a desiccator is 15 %. A SICCO Gas Dosing Controller is connected during the lead in of nitrogen in order to control the gas supply and monitor the relative humidity. The attainable required humidity is adjusted to 10 %, the flow rate to 8 Liters / minute and the pressure reducer on the nitrogen bottle to 0,5 bar. The door of the desiccator is opened completely for 30 seconds. The curves show the relative humidity versus time.

Results:

The opened door causes an air exchange and thus the relative humidity inside rapidly increases. By closing the door the gas dosing controller starts working again and the work space is purged again with nitrogen. After approx. 30 minutes the initial value is reached again:

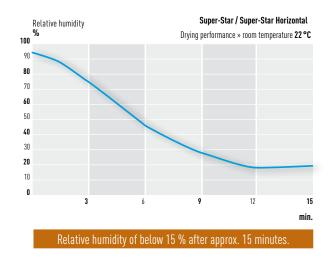
INTERRUPTION OF GAS SUPPLY

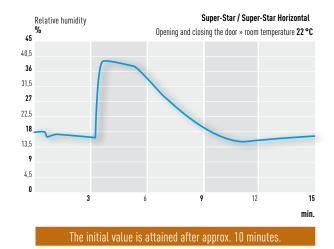
Test procedure:

Due to the constant gassing with nitrogen the relative humidity inside a desiccator is 15 %. A SICCO Gas Dosing Controller is connected during the lead in of nitrogen in order to control the gas supply and monitor the relative humidity. The attainable required humidity is adjusted to 10 %, the flow rate to 8 Liters / minute and the pressure reducer on the nitrogen bottle to 0,5 bar. The Gas Dosing Controller is turned off to interrupt the gas supply. The desiccator remains closed tightly until the end of the test. The curves show the relative humidity versus time.

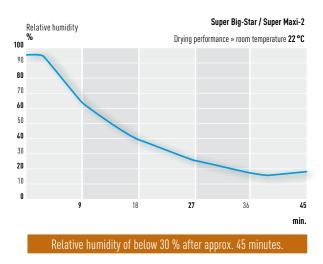
Results:

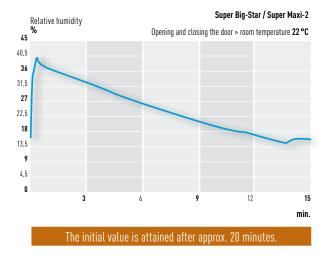
Despite the missing gas supply the relative humidity inside the desiccator is only proportionally increasing slowly.



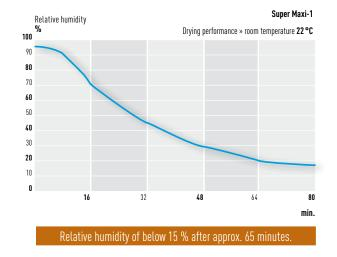


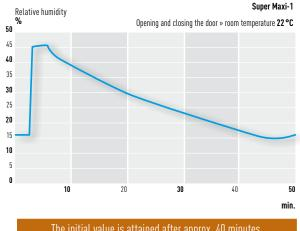
















Performance at a glance.

DRYING PERFORMANCE Glove Box

Test procedure:

A relative humidity of 100 % is simulated in a glove box. A SICCO Gas Dosing Controller is connected during the lead in of nitrogen in order to control the gas supply. A SICCO Gas-saving Valve is connected to the outlet for aeration. In the Gas Dosing Controller, the attainable required humidity is adjusted to 10 %, the flow rate to 8 Liters / minute and the pressure reducer on the nitrogen bottle to 0,5 bar. The glove box and transfer chamber remain closed tightly until the end of the test. The curve shows the relative humidity versus time.

Results:

After approximately one hour, a relative humidity of 15 % is reached inside the glove box because of the supply of nitrogen. It is assumed that using a Gas Dosing Controller during the lead in of gas, the relative humidity decreases by 1% per minute at a flow rate of 8 Liters / minute.



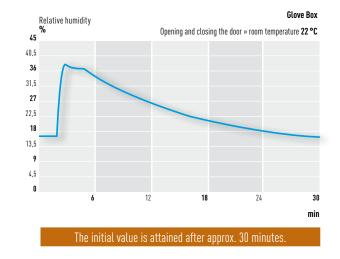
OPENING AND CLOSING THE DOOR

Test procedure:

Due to the constant gassing with nitrogen the relative humidity inside a glove box with transfer chamber is 15 %. A SICCO Gas Dosing Controller is connected during the lead in of nitrogen in order to control the gas supply. A SICCO Gas-saving Valve is connected to the outlet for aeration. In the Gas Dosing Controller, the attainable required humidity is adjusted to 10 %, the flow rate to 8 Liters / minute and the pressure reducer on the nitrogen bottle to 0,5 bar. The door of the working space is opened completely for 30 seconds, the transfer chamber is closed tightly during the test procedure. The curves show the relative humidity versus time.

Results:

The opened door causes an air exchange and thus the relative humidity inside rapidly increases to approx. 50 %. By closing the door the gas dosing controller starts working again and the work space is purged again with nitrogen. After approx. 30 minutes the initial value is reached again.



Performance at a glance.

OPENING AND CLOSING THE TRANSFER CHAMBER

Test procedure:

Due to the constant gassing with nitrogen the relative humidity inside a glove box with transfer chamber is 15 %. A SICCO Gas Dosing Controller is connected during the lead in of nitrogen in order to control the gas supply. A SICCO Gas-saving Valve is connected to the outlet for aeration. In the Gas Dosing Controller, the attainable required humidity is adjusted to 10 %, the flow rate to 8 Liters / minute and the pressure reducer on the nitrogen bottle to 0,5 bar. The transfer chamber is not purged with gas. The relative humidity inside the transfer chamber is 47 % at the beginning of the test procedure. The door of the transfer chamber in direction of the workspace is opened completely for 30 seconds. The curves show the relative humidity versus time.

Results:

Due to the opened door of the transfer chamber in direction of the workspace the relative humidity inside increases slightly to approx. 20 %. After approx. 10 minutes the initial value is reached again by re-supply of gas.

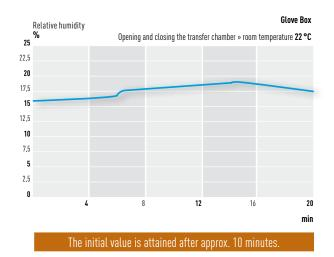
INTERRUPTION OF GAS SUPPLY

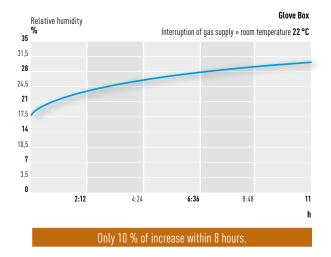
Test procedure:

Due to the constant gassing with nitrogen the relative humidity inside a glove box with transfer chamber is 15 %. A SICCO Gas Dosing Controller is connected during the lead in of nitrogen in order to control the gas supply and monitor the relative humidity. The attainable required humidity is adjusted to 10 %, the flow rate to 8 Liters / minute and the pressure reducer on the nitrogen bottle to 0,5 bar. The Gas Dosing Controller is turned off to interrupt the gas supply. The glove box and the transfer chamber remain closed tightly until the end of the test. The curves show the relative humidity versus time.

Results:

Through the aeration tubing, there is a slight air exchange despite the Gas-saving Valve. After approx. 1 hour, the relative humidity is approx. 20%, after more than 14 hours the relative humidity is at the same level as the ambient air. Despite the short-term missing power supply, the atmosphere inside the workspace of the glove box is only slightly influenced.





Effective and utility space

By means of the following chart you can easily determine the utility space per shelf and if this is enough for the planned products.

When choosing the number of shelves, please consider as well the maximum all-over load per shelf as well as the total all-over load of the desiccators that must not be exceeded.

- A = Clear opening between two shelves /
- assembly in consecutive rasters in mm R = Distance between two consecutive rasters in mm
- ${\sf B}$ = Usable width of the shelf in mm
- $\mathsf{T}=\mathsf{Usable}\;\mathsf{depth}\;\mathsf{of}\;\mathsf{the}\;\mathsf{shelf}\;\mathsf{in}\;\mathsf{mm}$
- H = Thickness of the shelf in mm

Unless you do not mount a shelf in every raster, calculate the clear opening between two shelves as follows:

Clear opening A = number of rasters x R - H

e. g. in Star Desiccators and a distance of 6 rasters: A = 6 x 17,5 - 6 mm = 99 mm



Clear opening between two shel- ves / assembly in consecutive rasters in mm	Distance between two consecu- tive rasters in mm	Usable width of the shelf in mm	Usable depth of the shelf in mm	Thickness of the shelf in mm		
Α	R	В	Т	Н		
Star-, Protect-Star-, Black-Star, Thermo-Star-, Tower-Star-, Super-Star, Auto-Star-Dessicators						
12	17,5	245	320	6		
Star-Vitrum-, Antistatic-Star-, Super-Star-Vitrum-, Auto-Star-Vitrum-Dessicators						
16	17,5	245	320	2		
Horizontal-Star-, Horizontal-Star-	-Vitrum-Dessicators					
14	17,5	461	320	4		
Star-Dessicator Double						
7,5	17,5	550	320	10		
Dessicators-Wall, Auto-Dessicat	ors-Wall, all Big-Star-, and Maxi-1	/-2-Dessicators except for models	Vitrum und Antistatic.			
47	60	479	515	13		
Dessicator-Wall Antistatic, Big-Star-Vitrum, Maxi-1/-2-Vitrum, Big-Star-Antistatic, Maxi-1/2-Antistatic						
17	30	479	515	13		
Maxi-1-Horizontal-Dessicator						
47	60	1006	515	13		

Effective and utility space

Clear opening between two shel- ves / assembly in consecutive rasters in mm	Distance between two consecu- tive rasters in mm	Usable width of the shelf in mm	Usable depth of the shelf in mm	Thickness of the shelf in mm
Α	R	В	Т	Н
Dolly-Dessicator				
17	30	527	365	13
Big-Star-Dessicator Low				
47	30	478	515	13
All Mini-Dessicators Basic, all M	ini-Dessicators Premium			
54	56	211	178	2
Mini-Vitrum				
83		200	182	1,5
Vakuum-1, Vakuum-2-Dessicator				
55	60	258	230	5
Vakuum-3-Dessicator				
50	55	258	230	5

Cleaning of Desiccators

For correct cleaning, use a soft cloth or a sponge (no microfiber) so that the panels will not get scratches. Glass cleaner or pH-neutral cleaner have proved its worth. There are also special antistatic plastic cleaner and caring products that avoid the electric static charging of the panels. Thereby less dust and floating particles are energized. Do not use cleaner with acetone, benzol or carbon tetrachloride. These substances damage the surface by softening or blurring it.

Suspension arrangements and Rails

With the numbered suspension arrangements and rails of the SICCO Star Desiccators you can easily and quickly position your shelves. You will not have to test until the shelves have found their horizontal position. The consecutive numeration on the rail system helps in addition for the documentation of your experiment.

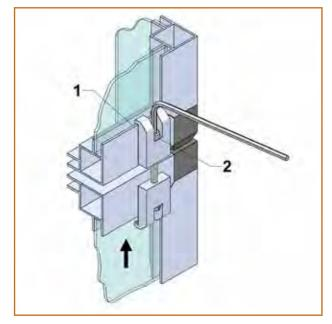


Safe stacking of Desiccators

SICCO Connectors for desiccators allow a fix connection of stacked drying cabinets, no matter if you want to stack two desiccators of the size Star, Big-Star or Maxi.

On each side a pair of braces will be clipped to the upper and lower device respectively on the front and back of the frame (1). By means of a hexagon socket head cap screw (2) and the appropriate hexagon wrench the braces will be safely fixed, the upper desiccator is secured against tilting and slipping.

Due to its construction, the connectors can be mounted later at any time effortlessly. Only for Big-Star and Maxi-Desiccators the non-slip rubber feet respectively the casters have to be removed from the upper device. Nonetheless this doesn't require great mechanical skills.



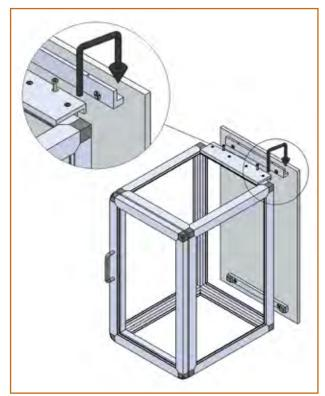
Safe wall fastening

In order to use the available space of your work station efficiently there is an appropriate Wall Fastening Kit for Star-Desiccators. With this kit you can hang up your Star-Desiccator without great technical effort.

The Wall Fastening Kit provides you with all necessary parts to fasten your Star-Desiccator on the wall: one pair of wall-rails, one pair of fastening rails, six cylinder screws and one hexagon wrench. Depending on the quality of the chosen wall (e.g. plasterboard or masonry) you just have to buy the appropriate screws and if necessary anchor bolts.

You don't need to take measurements to find the best position for your desiccator. You can simply use our drilling template in the scale 1:1. Once you found the best position the drilling template can be fixed to the wall. Then you can already mark the position of the bores for the wall-rails directly on the wall and mount the rails.

The fastening rails are hooked on the wall-sided, upper frame of the desiccator and are screwed together. Afterwards the desiccator with the assembled fastening rail can be connected with the upper wall-rail. With two further screws the hanger assembly is secured against slipping.



Proper use of desiccant

The humidity in your desiccator can be reduced most rapidly if you spread it on a big surface. The provided desiccant tray is best suitable for it. Please make sure that the desiccant surface is not higher than one centimeter. If you have to increase the desiccant quantity for your experiment, please take another tray.

Up to 16 g humidity can be absorbed by the SICCO desiccant within 24 hours.



Regeneration of Silicagel

Silicagel has a color-indicator that shows the rate of saturation of the desiccant. Orange means dried and absorptive, dark brown to black means saturated. To regenerate the desiccant, put it into the oven at 90-110°C together with the provided tray for 90 minutes. A microwave is unsuitable for this. You have to calculate 90 minutes for regeneration per centimeter filling height. Overheated desiccant is destroyed and cannot be regenerated. Please store the not required Silicagel in an hermetically sealed jar.



Reduction of humidity

In the desiccators without automatic drying, the reduction of humidity occurs through the inserting of Silicagel. This desiccant has the property to bind humidity from the environment. If the desiccant is saturated, it can be regenerated. If humidity does not decrease as required, the Silicagel is already saturated or too less Silicagel is used. Increase the portion. Check if the door closes correctly or if the sealing is damaged. Check the displayed values of the built-in hygrometer by comparing with another one. In case the residual moisture is outside of the measuring range, the built-in hygrometer is not able to display correct values. You will find the detailed measuring range on page 80.



Faster decrease of humidity in your desiccator

You can put a little ventilator inside your desiccator for a better air circulation and thus a faster decrease of humidity. It can be driven by solar cells or a cable to an external power source. Normally, the cable of a transformer is thin enough to be lead into the desiccator through the sealing at the hinge side. Thick cables can be put in without difficulty because of the SICCO cable lead-in. The cable lead-in can be installed in a new desiccator.



Reduction of air exchange

When opening the door of the desiccator, the humid air from the environment intermixes with the dry air in the desiccator. In order to keep the air exchange as low as possible, form an artificial wall by putting large vessels in the front part of the desiccator. This barrier distracts the incoming air. In case of empty shelves, you can additionally glue a paper or a film in the gaps and thus reduce the circulation of air.



SICCO Cable lead-in

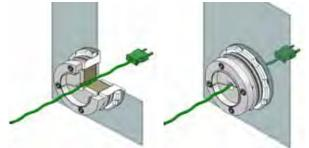
You can use electronic devices inside your desiccator with the specially designed cable lead-ins. The cable lead-in allows the complete cable to be pulled through the desiccator wall; there is no need to detach the plug. Multi-core and flat cables with a diameter between 0,1 and 10 mm are fixed and sealed safely.



round power cable with plug



bipolar power cable with SMP plug



Tip: Even tubes with hard walls can be inserted and sealed tightly.



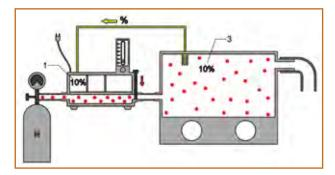
SICCO Gas Dosing Controller

The SICCO Gas Dosing Controller automatically controls the inlet of gas into a glove box or a desiccator. You simply adjust the required relative humidity directly on the Gas Dosing Controller (1). A sensor (2) inside the glove box constantly monitors the humidity, compares it to the adjusted value and leads in only the necessary amount of gas, e.g. nitrogen, into the glove box or desiccator.

For connecting the sensor and the tubing for gas filling two cable lead-ins are needed on the glove box as well as on the desiccator.



When the adjusted relative humidity (1) inside the glove box respectively inside the desiccator (3) is reached, the gas supply is stopped. The relative humidity will be kept on a constant level without any need for intervention.



For your safety and the safety of your products an acoustic signal and a visual signal are activated if the measured humidity inside the glove box or the desiccator deviates for more than 5% of the adjusted value. This way you can immediately initiate countermeasures.

The SICCO Gas Dosing Controller not only increases the safety but also reduces the monitoring time to a minimum.

SICCO Gas-saving valve

By using the SICCO Gas-saving valve you can significantly reduce the gas consumption of your glove box.

The functional principal is very simplistic: depending on the strength of the gas flow the pass of the valve opens otherwise the valve is closed nearly gas-tightly. A complicated control and additional power supply are not necessary.

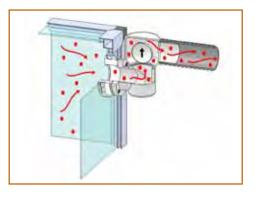
How it works:

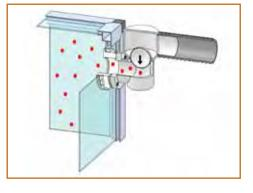
Assemble the Gas-saving valve to the cable lead-in which you usually use to connect your aeration tubing and mount the aeration tubing on the hose connector.

During gas-filling the sealing ball is lifted due to the gas-flow and the passage to the aeration tubing is opened. The excess gas, which might lead to an overpressure in your glove box, is derived fast and damages are prevented.

When the gas-filling process is completed the airflow stops. The sealing ball drops due to its own weight and closes the passage nearly gas-tightly.

Vacuum can already occur when the gloves are pulled on or off, which can cause a backflow of the ambient air into the workspace of the glove box. By using the gas-saving valve the passage to the aeration tubing remains closed and the inert atmosphere inside the workspace can be kept for a longer period of time. The amount of additional purging processes and consequently the gas consumption can clearly be reduced.





SICCO Iris-Ports

For a quick access to the work space and for applications that don't require an inert atmosphere SICCO Iris-Ports are a real alternative to the mounted gloves.

SICCO Iris-Ports consist of a stable ring made of polyethylene. Two slotted silicone discs are attached inside the ring. The overlapping segments of the crosswise slotted silicone discs allow at the same time an easy access to the work space and minimize the air exchange when the glove box is not in use.

The iris-ports are mounted to the already existing glove ports. After the gloves were removed the iris-port is fixed by rotating and simultaneously sliding it on the port.

Now you have direct access to the work space without putting on and removing the gloves.





SICCO Closing lid


Without the mounted gloves the glove ports are permanently opened. Therefore an unopposed air exchange with the environment happens which depending on the application may lead to contamination of the work space or to the outlet of hazardous powders and particles.

This can easily be prevented by using the SICCO Closing lid for glove ports. The lid is turned on the glove port and is kept in place by means of a silicone cord seal. The lid is not gas tight.









Robust construction, appealing design, sophisticated functionality: SICCO desiccators and drying cabinets leave nothing to be desired. That's BOHLENDER experience and know how gained from more than 30 years of delivering safe storage systems for sensitive items and materials.

We have always set high quality standards; all design, development and manufacturing are done in house by BOHLENDER professionals.

SICCO – built for those who expect more.

Extra flexibility

Depending on the kind of material, the quantity and how long you would like to store it, your requirements for a desiccator or a drying cabinet may change. Your needs set our benchmarks. Having design and production in house makes it possible efficiently to meet your requirements. We are sure you will find a suitable desiccator in our extensive product range. If not we can make custom units; we need a brief specification and our design department will start work to meet all your requirements.

Extra expertise

We listen to our customers! Desiccators and drying cabinets are part of BOHLENDER's product range since 1977. And since 1998, we have been manufacturing them in house. Based on your feedback, our products are continuously improved and adapted to meet your requirements. Should you have any questions or requests, our professional staff will give you expert advice. Who knows more about drying cabinets and desiccators than the manufacturer?





Extra service

Some enquiries are urgent. To meet customer needs we keep the majority of our products in stock. Our efficient, well-established workflow systems assure rapid shipment of your order whether it is for desiccators, drying cabinets or accessories. Waiting times and unnecessary downtime can be prevented. You have no time to lose? We are here to help.

Extra reliability

Valuable items or sensitive substances require reliable and safe storage. SICCO desiccators and drying cabinets are consistently designed and built for security and longevity. We use solid, shock resistant aluminium frames and high-quality, unbreakable acrylic panels which optionally are available either as antistatic or UV radiation resistant. Consistent, high quality inhouse manufacturing by our highly gualified staff complement a comprehensive quality assurance system. This results in desiccators and drying cabinets which are top of the class.

Extra features

Our goal is that you are completely satisfied using our products just as we enjoy developing and producing them.



The special appeal of SICCO desiccators and drying cabinets stems from the many well-thought details and unique features such as our innovative, magnetic locking system "One-Touch-Door". The door closes tightly but can easily be opened and closed with a light touch.

SICCO Materials & Glossary

PMMA

coll- acrylic glass also known under the tradename Plexiglas[®] of company Evonik Röhm GmbH Synthetic, thermoplastic material; Break proof and impact resistant; Very good surface, shiny; Good resistance to dilute acids and alkali, limited resistance to organic solvents; Flammable properties similar to hardwood; Very low production of smoke if burnt; Gases emitted when burning are neither toxic nor corrosive-Usable up to approx. +70 °C Volume resistivity: >10¹⁵ Ω/cm . test specification DIN VDE 0303, Surface resistivity: 5 x $10^{13} \Omega$, test specificationDIN VDE 0303, part 3; Transmittance tD65: ~92 %,

test specification DIN 5036, part 3

PMMA orange

Properties: see above; tD65 = transmittance according to DIN 5036 at standard illuminant D65 (daylight, approx 6500 K, DIN 5033): 42 % aD65 = absorbance according to DIN 5036: 52 %

PC

Polycarbonates are plastics that belong to the group of synthetic polymers and to the family of polyesters. Polycarbonates are transparent and non-coloured but they can easily be coloured. The material is characterized by its high stability, impact resistance, stiffness as well as its rigidity. Polycarbonates are widely resistant against atmospheric conditions and radiation. They're flammable but can easily be extinguished by erasing the source of ignition. Moreover polycarbonates are good isolators. They're water resistant, resistant against many mineral acids and hydrous solutions of neutral salts and oxidants. Also some other non-polar organic solvents like carbon hydride and many oils and fat do not cause any damage to

polycarbonates. However polycarbonates aren't resistant against chlorinated carbon hydrides, e.g. dichloromethane. It is also instable against hydrous alkaline solutions, amines and ammonia.

PC-ESD

PC-ESD is made of transparent, two side coated permanent static dissipative material. The dissipative property reduces particle attraction and the generation of electrostatic fields. Complies with EN 61340-5-1 and ANSI/ESD S20.20-1999

Borosilicate glass

is crystal-clear, non-coloured and shows no significant absorption in the visible spectrum. The permeability of ultraviolet radiation allows it to use the products for nhotochemical reactions. The refraction index is at 1,472 (with 589,3 nm) and the photoelastic constant is B 3.6 10-6 MPa-1. The physical properties of borosilicate glass are described in norm DIN ISO 3585. Borosilicate glass has a high chemical resistance against alcohols, water and acids and their mixtures as well as chlorine, iodine, bromine. The interaction of water only has a small effect on the glass. A thin layer of fused quartz is built up which reduces a further attack on the glass.

Water resistance (ISO 719) Water classification 1 Acid resistance (ISO 1776 Acid classification 1-2 Alcali resistance (ISO 695) Alcali classification 2

Aluminium

This metal stands out due to its very low density of 2,7 g/cm³ (approx. 3 times lighter than steel) and is especially used for the frame and shelves. Aluminium is very reactive right after being machined and therefore reacts with the substances of the surrounding environment, air and humidity, which covers the material with a protective oxide layer. This oxide layer prevents a further corroding of the aluminium but is dissolvable in acids and bases. Thus a direct contact with chemicals should be avoided.

Stainless Steel

Stainless steel is often used for the production of shelves, plates, collecting or protective trays which are an additional protection against leakage. Compared to plastics this material has a very good thermal conductivity. The high corrosion resistance can be generated by means of a nickel alloy. Stainless steel is not only suitable for the use with food but also for applications in the sectors pharmaceutical and biotechnology. In order to avoid an unwanted reaction with metal ions stainless steel should not get in contact with high purity chemicals of the semiconductor industry.

Silicagel

Silicagel is a colourless amorphous silicic acid with a gel-like consistency. It has a large inner surface area. It is very hygroscopic and can be used as gelling agent, filtering or absorption material and desiccant. Normally coupled with an indicator, Silicagel changes colour as soon as it absorbs water; the gel remains pourable and dimensionally stable even in saturated condition. It can be regenerated on a metallic sieve or on a baking tray at approx. 90–110 °C (a microwave oven is not suitable for regeneration!).

SICCO Materials & Glossary

EPDM Cellular rubber # (Ethylene-Propylene-Diene-Rubber)

This smooth product is used for example for the sealing tape of desiccator doors. It is produced in a so-called expansion manufacture and shows cells in the inside of the product which are not connected. That is why components or sealings made of a primary product through cut out do not lose their capability of sealing. EPDM Cellular rubber is extremely light-weight with a density of approx. 0,13g/cm³ and an excellent thermal insulator through its low thermal conductivity of approx. 0,04 Wm*K. The service temperature is limited from -40 °C to +100 °C (temporary 120 °C). It is resistant to many acids and bases in common concentrations, potassium and sodium combinations (such as saline solution), aqueous alum, detergents, photographic chemicals, cold ammonia, acetylene, alcohols, glycolbased antifreeze fluids and ozone respectively silicone oil. It is not resistant to hydrocarbons (oils, greases, petrol), chlorinated hydrocarbons such as methylene chloride or carbon tetrachloride as well as nitro compounds and concentrated nitric or hydrochloric acids.

Natural Silicone

This elastomer with very good permanently elastic properties is characterized by a wide range of applications. It is used as a neutral netting alkoxy-based 1K-Silicone grease and sealing compound for sealing plastic and glass panels, cable lead-ins and the Iris Port openings. The compatibility with strainless acrylic glass can be confirmed. During curing process small quantities of alcohol can be released. Therefore, a good ventilation has to be provided during treatment. Through interaction of the cured natural silicone with liquid or gaseous chemicals such as iodine, bromine or aldehyde containing substances, the sealing compound can change color. If necessary, experiments have to be made beforehand

Dischargeable silicone

It is used for the sealing of discs, for sealing of cable lead-ins or the Iris Port openings and more applications where electrostatic discharging is required. The discharge capability is achieved through addition of sooty particles. The specific contact resistance as per DIN EN ISO 3915 (1999) is approx. 0,25 Ω x cm. During curing process small quantities of oxime connections can be released. Therefore, a good ventilation has to be provided during treatment. If the applicator uses materials which will be afterwards treated with dischargeable silicone, he should clarify beforehand that its contents do not change the product (color for example).

NR Natural Rubber (Polyisoprene)"

"Natural Rubber" (NR) is used for gloves and other products with high-elastic properties. NR is the basic product of rubbers and is supplemented by silicone elastomers which are characterized by good elasticity at low temperatures, or by fluorine elastomers (FKM) or perfluorelastomers (FFKM) which are especially used at high temperatures or in direct contact with aggressive chemicals. NR is resistant to high-energy radiation. That is why the products made of this material can be gamma-sterilized and are suitable for food, pharma and nuclear industries. Alternatively, it can be sterilized in an autoclave at 120°C for preparation of sterile products. NR loses its elasticity at temperatures < -40 °C. The maximum operating temperature should not exceed +80 °C. Thanks to its resistance to alcohols, acids and bases, NR is widely applicable.

Dischargeable EPDM (Etvhlene-Propylene-Diene-Rubber)

This synthetic rubber is used in dischargeable versions of products which contain sooty particles such as gloves. They are used if an electrostatic charging should be avoided in case of contact. Therefore it is especially suitable for the use in exprotected applications (contact resistance 4,8 *104 Ω * cm, DIN EN 1149-2, fulfils ATEX requirements) respectively in electronic industries. The contents are conform to current FDA positive list. They are valid as per the criteria of the pharmaceutical, medical and food markets. Dischargeable EPDM is suitable for repeated steam sterilization without sticking. However, the maximum possible operating temperature must not be exceeded. EPDM loses its elasticity at temperatures < -20 °C. The maximum operating temperature should not exceed +130 °C. The material is free of halogen and resistant to many oxidizing media.

Black glass fibre reinforced PA

This glass fibre reinforced thermoplast is mainly used for corner connections, hinges or rails. Due to its high rigidity glass fibre reinforced PA is preferably used for all kinds of structural parts. Because of the additional stabilisation the material has a very high hydrolysis resistance at a continuous service temperature of 130°C and also has a good resistance against most acids. Nonetheless the material should not get in contact with hydrofluoric acid or moderate respectively strong leaches. Furthermore glass fibre reinforced PA stands out due to its excellent insulation properties. A direct contact with open flames should be avoided due to the given combustibility.

SICCO Materials & Glossary

Natural PP

Gas-saving valves or cable lead-ins are products made of natural PP. The thermoplastic processable Polypropylene has a high hardness and stiffness, is insensitive to stress cracking and shows a better resilience. However low temperatures restrict the ductility. The continuous service temperature is +110°C, a temporary operation at a temperature of +140°C is possible.

Natural PP is combustible and thus should not get in direct contact with open flames. The material is resistant against aqueous solutions of inorganic salts as well as most inorganic acids and leaches, even at higher concentrations and temperatures up to 60°C. Natural PP is affected by oxidizing chemicals such as oleum, concentrated nitric acid or by halogens.

Black PP

This dyed, non-conductive thermoplastic material is used for Iris-Ports and connectors for exhaust system in the glove box as well as electrical boxes on the Automatic Desiccators. The black pigmentation serves especially for better identification of the plastic parts (e.g. compared with Plexiglas) and does not change the properties of the plastic. Properties and application recommendations correspond therefore to the ones of natural PP. The black color can change respectively completely disappear in case of contact with chemicals.

Conductive PE

By addition of sooty particles, Polyethylene gets electro-conductive properties. The particles avoid electrostatic charging. Although this material shows conductive properties (spec. surface resistivity < 106 Ohm, DIN EN 60093, fulfils ATEX requirements), they are significantly lower than those of metals (spec. surface resistivity < 1 Ohm). Conductive PE is used for example for shelves of Mini Desiccators or for Conductive Cable lead-ins. As the material has a temperature application area from -20°C to +80 °C, its applications are limited to "extended room temperature". The material is flammable and should not come into contact with open flames.

White PBTP

A typical application for this thermoplastic Polybutylenterephtalate (PBTP) material are Silica Gel Trays in laboratories. It is characterized by a low moisture absorption (0,2 - 05 percent by weight), a high mechanical strength, shock resistance due to good impact strength and very good electrical insulation properties (spec. contact resistance > 1013 Ohm x cm). Trays made of natural PBTP retain their shape up to approx. +165 °C. The material is flammable and should, therefore, not come into contact with open flames. It is resistant to diluted acids and bases at ambient temperature. alcohols, hydrocarbons, ketones, ether, mineral oils, fuels and saline solutions.



Information on function and safety of dischargeable plastics and elastomers

Plastics and elastomers are characterized by good thermal and electrical insulation properties. If the application requires conductive (=high conductivity) respectively dischargeable properties (lower conductivity is sufficient), this will be achieved through the addition of sooty particles. Dischargeable plastics are used to avoid ignition sources through electrostatic charging (see ATEX regulation). In other applications, it protects electronic components from voltage peaks through electrostatic charging. The additional material of the sooty particles is not stable to strong oxidative attacks. In case of contact with aerial oxygen, the dischargeable properties of the plastic or the elastomers do not change. However, strongly oxidizing media such as ozone (03), hydrogen peroxide (H2O2) or strongly oxidizing acids (concentrated HNO3) decompose the sooty particles so that the electrostatic chargeability is lost. This can be recognized on the weakening of the originally black color of the parts. Through examination of the surface resistance (in Ω as per IEC 60093) respectively the contact resistance (in Ω^* cm as per IEC 60093), this filler diminution can be monitored quantitively. If the chargeability falls below the specificied values after a period of time, the component should be replaced by a new one. The original component safety is no longer given.

SICCO Glossary

Relative humidity

Percentage ratio between water vapor pressure and saturated water vapor pressure over a clear and even water surface. On this basis it is easy to evaluate how quickly evaporation will proceed or how large is the danger of condensation. The quantity of water vapor which would be needed for saturation increases with increasing temperature. Similarly the relative humidity of a given air mass falls with increasing temperature. Temperature is therefore an important factor in assessing relative humidity and condensation

Dew point

The dew point is the temperature at which an object (in case humidity exists) shows a balanced state of condensing and evaporating water, or in other words the water vapour starts to condense.



Fax +49 (0) 93 46 - 92 86-51

or by E-Mail: inquiry@sicco.de

As a manufacturing company we can make products to your specifications. Send us a drawing or sketch together with answers to the questions listed below.

Return this form with contact details by **fax or e-mail** and we will be in touch to discuss details and give you a free, no obligation quote.



Glove Box

npany artment						
artment						
tact person						
e and time to call						
ress or P. O. Box _						
tal Code and City _						
ne / Fax						
ail						
r	ne/Fax	ne/Fax	ne / Fax	ne/Fax	,	al Code and City ne/Fax ail

» Describe the desiccator / glove box required. _____

» For which application do you need the desiccator / glove box? _____

» Which are the critical outer or inner dimensions? $_$

» Specify which materials you would like to store / to work with. ______

» Which kind of acrylic panels do you need? _____


» How many shelves do you need? ______

» What will be the max. weight/load? Per shelf? ______

» Do you need accessories (e.g. cylinder lock, cable lead-ins, etc.)? ______

» State quantities. ____

» What is the budgetary price range per desiccator / glove box? _____





Numerical Index

Cat. No.	Page	Cat. No.	Page	Cat. No.
V 1705-08	74	V 1869-08	83	V 1974-09
V 1710-08	74 70	V 1871-07	12	V 1976-07
V 1715-08	70	V 1875-07	40	V 1982-08
V 1730-08	69	V 1877-07	40	V 1984-08
V 1735-08	71	V 1879-07	31	V 1986-08
V 1750-08	68	V 1880-04	58	V 1988-08
V 1760-07	16	V 1880-08	59	V 1992-08
V 1775-02	73	V 1880-12	59	V 1994-08
V 1777-05	84	V 1882-02	60	V 1995-08
V 1778-02	84	V 1891-07	35	V 1997-08
V 1779-02	84	V 1894-07	48	
V 1782-07	86	V 1895-04	81	
V 1783-07	86	V 1895-08	81	
V 1785-07	86	V 1895-12	81	
V 1787-07	85	V 1896-07	14	
V 1789-07	86	V 1897-07	16	
V 1790-07	86	V 1899-07	13	
V 1811-07	29	V 1901-04	80	
V 1821-07	27	V 1902-04	81	
V 1823-07	48	V 1903-04	80	
V 1825-07	41	V 1910-07	52	
V 1829-08	82	V 1914-01	49	
V 1830-07	18	V 1916-01	49	
V 1835-07	14	V 1922-07	53	
V 1840-06	38	V 1923-07	53	
V 1841-07	26	V 1925-07	52	
V 1842-06	33	V 1926-07	32	
V 1843-06 V 1844-07	54 27	V 1927-07	32 33	
V 1845-07 V 1845-07	28	V 1928-07 V 1930-07	33 17	
V 1846-07	28	V 1932-01	42	
V 1847-06	20	V 1933-01	42	
V 1848-06	22	V 1935-07	40	
V 1849-06	44	V 1936-07	36	
V 1850-01	19	V 1937-07	37	
V 1850-02	19	V 1938-07	13	
V 1850-03	19	V 1939-07	36	
V 1852-01	15	V 1940-06	38	
V 1853-01	15	V 1942-06	34	
V 1859-08	82	V 1943-06	54	
V 1860-02	80	V 1947-06	21	
V 1860-03	80	V 1948-06	22	
V 1860-05	79	V 1949-06	44	
V 1860-30	79	V 1950-01	20	
V 1860-51	78 / 79	V 1950-02	20	
V 1860-52	78	V 1950-03	20	
V 1860-55	78	V 1951-08	80	
V 1860-57	79 70	V 1951-16	80 79 / 70	
V 1860-61	78	V 1952-08	78 / 79 70	
V 1860-67 V 1860-68	78 78	V 1952-16 V 1953-07	78 84	
V 1860-73	78	V 1953-07 V 1954-07	84	
V 1860-75	79	V 1960-02	04 76	
V 1860-77	79	V 1760-02 V 1960-04	76	
V 1861-07	81	V 1962-02	75	
V 1863-05	82	V 1963-02	75	
V 1863-07	82	V 1971-07	85	
V 1864-01	81	V 1972-07	85	
V 1866-07	82	V 1972-08	85	
V 1868-08	83	V 1972-09	85	

Page

Index

114

Alphabetical Index

A Accessories Antistatic Desiccators Antistatic Gloves Auto-Big-Star-Desiccator Auto-Desiccator Wall Automatic-Desiccators Auto-Maxi 2-Desiccator Auto-Star-Desiccator Auto-Star-Desiccator Vitrum	$77 - 86 \\ 51 - 55 \\ 85 \\ 48 \\ 50 \\ 45 - 50 \\ 49 \\ 49 \\ 47 \\ 48 \\ $
B Big-Star-Desiccator Big-Star-Desiccator Antistatic Big-Star-Desiccator Black Big-Star-Desiccator Low Big-Star-Desiccator Protect Big-Star-Vitrum-Desiccator	14 50 36 16 32 27
C Cable lead-in Cable lead-in Antistatic Cable lead-in Iris-Port Cleaning of desiccators Closing lid for glove port Collecting tray for Maxi 1 and 2, Big-Star Collecting tray for Star-Desiccators Company Conductive Desiccators Connecting kit for gas-filling (Glove Boxes) Connectors for Desiccators Connectors for Desiccators Connectors for gas-filling (Desiccators) Custom manufacture	86 / 101 86 / 101 86 87 86 / 104 80 78 - 79 105 - 106 51 - 55 85 86 84 / 98 81 9
D Desiccant - proper use and regeneration Desiccant Cartridge Desiccant Cylinder Desiccators for drying/storage Desiccators of glass Desiccator Wall Desiccator Wall Desiccator Wall Antistatic Desiccators with earthing connection Dolly Desiccator Drying performance of Desiccators E E Electronic Dehumidification System Automatic De	99 80 81 11 - 38 39 - 44 26 - 29 25 55 51 - 55 16 88 - 95 siccators 46
Extractor Hoods F Fields of application of Desiccators	76 6 - 7
G Gas Dosing Controller Gas-saving valve Glove Box Glove Box Duo 1 with Transfer Chambers Glove Box Duo 1 with Transfer Chambers Antistatic Glove Box Duo 2 with Transfer Chamber Glove Box Duo 2 with Transfer Chamber Antistatic Glove Box Duo 2 with Transfer Chamber Antistatic Glove Box for Exhaustion	73 / 102 85 / 103 65 69 71 70 72 68

Glove Box Trio with Transfer Chamber Glove Box Vitrum with Transfer Chamber Glove Box with Transfer Chamber Gloves Box with Transfer Chamber Antistatic Gloves Gloves Antistatic Grounded Desiccators Guide to your ideal product	68 64 63 66 85 85 51 - 55 10
H Heated Desiccators Hoses for gas-filling (desiccators) Horizontal-Star-Desiccator Horizontal-Star-Desiccator Vitrum Humidity reduction Humidity-Temperature Probe with USB-Interface Hygrometer	18 79 13 27 99 - 100 83 82
l Iris-Ports	85 / 104
L Lead-in for cables Lead-in for cables Antistatic Light-protected Desiccators Lockable Desiccators	84 / 89 84 31 - 43 21 / 40 / 41
M Made to measure Maintenance Kits Materials Maxi 1-Desiccator Maxi 1-Desiccator Antistatic Maxi 1-Desiccator Black Maxi 1-Desiccator Horizontal Maxi 1-Desiccator Horizontal Maxi 1-Desiccator Protect Maxi 2-Desiccator Protect Maxi 2-Desiccator Black Maxi 2-Desiccator Black Maxi 2-Desiccator Black Maxi 2-Desiccator Black Maxi 2-Desiccator Protect Maxi 2-Desiccator Protect Maxi 2-Desiccator Premium Mini 1-Desiccator Basic Mini 3-Desiccator Premium Mini-Desiccator Premium Mini-Desiccator Antistatic Basic Mini-Desiccator Black Basic Mini-Desiccator Black Basic Mini-Desiccator for Gas-Filling Basic Mini-Desiccator Premium	9 84 107 - 109 15 53 36 14 32 28 15 53 37 33 28 19 20 19 20 19 20 19 20 54 54 54 38 38 44 44
Mini-Desiccator Protect Basic Mini-Desiccator Protect Premium Mini-Desiccator Secure Box Basic Mini-Desiccator Secure Box Premium Mini Glove Box	33 34 21 21 74
Mini-Mobile-Desiccator Basic Mini-Mobile-Desiccator Premium Mobile Desiccators Modifications	22 22 22 22 8

P Portable Desiccators Protective tray for Glove Box	22 85
R Rack for Glove Box Reduction of air exchange Reduction of humidity Regeneration of Silicagel	75 100 99 - 100 99
S Safe stacking of Desiccators Safe wall fastening Shelf for Maxi 1 and 2, Big-Star Shelf for Mini-Desiccator Shelf for Star-Desiccator Antistatic Shelf for Star-Desiccators Horizontal Shelf for Star-Desiccators Shelf for Vacuum-Desiccator Silicagel Stacking of desiccators Star-Desiccator Star-Desiccator Antistatic Star-Desiccator Black Star-Desiccator Black Star-Desiccator Pouble Star-Desiccator Protect Star-Desiccator Protect Star-Inermo-Desiccator Star-Virtum-Desiccator Star-Virtum-Desiccator Star-Virtum-Desiccator Star-Virtum-Desiccator Super-Big-Star-Desiccator Super-Maxi 1-Desiccator Super-Star-Desiccator Super-Star-Desiccator Super-Star-Desiccator Super-Star-Desiccator Super-Star-Desiccator Super-Star-Desiccator Super-Star-Desiccator Super-Star-Desiccator Super-Star-Desiccator Vitrum Suspension arrangements and rails	98 98 98 79 78 - 79 79 80 - 81 98 12 52 35 17 13 31 18 26 27 42 42 43 40 41 97
T Technical Information Temperature adjustable Desiccators Temperature-Humidity Probe with USB-Connector Tips Tower-Star-Desiccator Tray for Glove Box Tray for Silicagel	87 - 104 18 83 98 - 104 13 85 81
<mark>U</mark> USB-Datalogger	83
V Vacuum 1-Desiccator Vacuum 2-Desiccator Vacuum 3-Desiccator Vacuum-Desiccators Vacuum-Desiccator Toploader Valve for Glove Box	58 59 59 57 - 60 60 85 / 103
W Wall Fastening Kit for Star Desiccators	84 / 98

Index





SICC0

A PRODUCT BRAND OF BOHLENDER GmbH Waltersberg 8 D 97947 Grünsfeld Germany

Phone: +49 (0) 93 46 - 92 86-0 Fax: +49 (0) 93 46 - 92 86-51 Mail: info@sicco.de www.sicco.de